## Automation and New Tasks: How Technology Displaces and Reinstates Labor

Daron Acemoglu and Pascual Restrepo

he implications of technological change for employment and wages are a source of controversy. Some see the ongoing process of automation—as exemplified by computer numerical control machinery, industrial robots, and artificial intelligence—as the harbinger of widespread joblessness. Others reason that current automation, like previous waves of technologies, will ultimately increase labor demand, and thus employment and wages.

This paper presents a task-based framework, building on Acemoglu and Restrepo (2018a, 2018b) as well as Acemoglu and Autor (2011), Autor, Levy, and Murnane (2003), and Zeira (1998), for thinking through the implications of technology for labor demand and productivity. Production requires tasks, which are allocated to capital or labor. New technologies not only increase the productivity of capital and labor at tasks they currently perform, but also impact the allocation of tasks to these factors of production—what we call the *task content of production*. Shifts in the task content of production can have major effects for how labor demand changes as well as for productivity.

Automation corresponds to the development and adoption of new technologies that enable capital to be substituted for labor in a range of tasks. Automation changes the task content of production adversely for labor because of a *displacement effect*—as capital takes over tasks previously performed by labor. The displacement

■ Daron Acemoglu is Elizabeth and James Killian Professor of Economics, Massachusetts Institute of Technology, Cambridge, Massachusetts. Pascual Restrepo is Assistant Professor of Economics, Boston University, Boston, Massachusetts. Their emails are daron@mit.edu and pascual@bu.edu.

<sup>†</sup> For supplementary materials such as appendices, datasets, and author disclosure statements, see the article page at

https://doi.org/10.1257/jep.33.2.3

effect implies that automation reduces the labor share of value added. Historical examples of automation are aplenty. Many early innovations of the Industrial Revolution automated tasks performed by artisans in spinning and weaving (Mantoux 1928), which led to widespread displacement, triggering the Luddite riots (Mokyr 1990). The mechanization of agriculture, which picked up speed with horse-powered reapers, harvesters, and plows in the second half of the 19th century and with tractors and combine harvesters in the 20th century, displaced agricultural workers in large numbers (Rasmussen 1982; Olmstead and Rhode 2001). Today too we are witnessing a period of rapid automation. The jobs of production workers are being disrupted with the rise of industrial robots and other automated machinery (Graetz and Michaels 2018; Acemoglu and Restrepo 2018b), while white-collar workers in accounting, sales, logistics, trading, and some managerial occupations are seeing some of the tasks they used to perform being replaced by specialized software and artificial intelligence.

By allowing a more flexible allocation of tasks to factors, automation technology also increases productivity, and via this channel, which we call the *productivity effect*, it contributes to the demand for labor in non-automated tasks. The net impact of automation on labor demand thus depends on how the displacement and productivity effects weigh against each other.

The history of technology is not only about the displacement of human labor by automation technologies. If it were, we would be confined to a shrinking set of old tasks and jobs, with a steadily declining labor share in national income. Instead, the displacement effect of automation has been counterbalanced by technologies that create new tasks in which labor has a comparative advantage. Such new tasks generate not only a positive productivity effect, but also a *reinstatement effect*—they reinstate labor into a broader range of tasks and thus change the task content of production in favor of labor.<sup>1</sup> The reinstatement effect is the polar opposite of the displacement effect and directly increases the labor share as well as labor demand.

History is also replete with examples of the creation of new tasks and the reinstatement effect. In the 19th century, as automation of some tasks was ongoing, other technological developments generated employment opportunities in new occupations. These included jobs for line workers, engineers, machinists, repairmen, conductors, managers, and financiers (Chandler 1977; Mokyr 1990). New occupations and jobs in new industries also played a pivotal role in generating labor demand during the decades of rapid agricultural mechanization in the United States, especially in factories (Rasmussen 1982; Olmsted and Rhode 2001) and in clerical occupations, both in services and manufacturing (Goldin and Katz 2008; Michaels 2007). Although software and computers have replaced labor in some white-collar tasks, they have simultaneously created many new tasks. These include tasks related

<sup>&</sup>lt;sup>1</sup>There are also new tasks in which capital has a comparative advantage (for example, automated detection). Throughout our focus is on "labor-intensive" new tasks, and for brevity, we will simply refer to these as "new tasks."

to programming, design, and maintenance of high tech equipment, such as software and app development, database design and analysis, and computer-security-related tasks, as well as tasks related to more specialized functions in existing occupations, including administrative assistants, analysts for loan applications, and medical equipment technicians (Lin 2011). In Acemoglu and Restrepo (2018a, using data from Lin 2011), we show that about half of employment growth over 1980–2015 took place in occupations in which job titles or tasks performed by workers changed.

Our conceptual framework offers several lessons. First, the presumption that *all* technologies increase (aggregate) labor demand simply because they raise productivity is wrong. Some automation technologies may in fact reduce labor demand because they bring sizable displacement effects but modest productivity gains (especially when substituted workers were cheap to begin with and the automated technology is only marginally better than them). Second, because of the displacement effect, we should not expect automation to create wage increases commensurate with productivity growth. In fact, as we noted already, automation by itself always reduces the labor share in industry value added and tends to reduce the overall labor share in the economy (meaning that it leads to slower wage growth than productivity growth). The reason why we have had rapid wage growth and stable labor shares in the past is a consequence of other technological changes that generated new tasks for labor and counterbalanced the effects of automation on the task content of production. Some technologies displaced labor from automated tasks while others reinstated labor into new tasks. On net, labor retained a key role in production. By the same token, our framework suggests that the future of work depends on the mixture of new technologies and how these change the task content of production.

In the second part of the paper, we use our framework to study the evolution of labor demand in the United States since World War II and explain how industry data can be used to infer the behavior of the task content of production and the displacement and reinstatement effects. We start by showing that there has been a slowdown in the growth of labor demand over the last three decades and an almost complete stagnation over the last two. We establish this by studying the evolution of the economy-wide wage bill, which combines information on average wages and total employment and is thus informative about changes in overall labor demand. We then use industry data to decompose changes in the economy-wide wage bill into productivity, composition and substitution effects, and changes in the task content of production. All technologies create productivity effects that contribute to labor demand. The composition effect arises from the reallocation of activity across sectors with different labor intensities. The substitution effect captures the substitution between labor- and capital-intensive tasks within an industry in response to a change in task prices (for instance, caused by factor-augmenting technologies making labor or capital more productive at tasks they currently perform). We estimate changes in the task content of production from residual changes in industry-level labor shares (beyond what can be explained by substitution effects). We further decompose changes in the task content of production into displacement effects caused by automation and reinstatement effects driven by new tasks.

We provide external support for this decomposition by relating estimated changes in the task content of production to a battery of measures of automation and introduction of new tasks across sectors.

Our decomposition suggests that the evolution of the US wage bill, especially over the last 20 years, cannot be understood without factoring in changes in the task content of production. In particular, we find that the sharp slowdown of US wage bill growth over the last three decades is a consequence of weaker-thanusual productivity growth and significant shifts in the task content of production against labor. By decomposing the change in the task content of production, we estimate stronger displacement effects and considerably weaker reinstatement effects during the last 30 years than the decades before. These patterns hint at an acceleration of automation and a deceleration in the creation of new tasks. They also raise the question of why productivity growth has been so anemic while automation has accelerated during recent years. We use our framework to shed light on this critical question.

An online Appendix available with this paper at the journal website contains a more detailed exposition of our framework, proofs, additional empirical results, and details on the construction of our data.

## **Conceptual Framework**

Production requires the completion of a range of tasks. The production of a shirt, for example, starts with a design, then requires the completion of a variety of production tasks, such as the extraction of fibers, spinning them to produce yarn, weaving, knitting, dyeing, and processing, as well as additional nonproduction tasks, including accounting, marketing, transportation, and sales. Each one of these tasks can be performed by human labor or by capital (including both machines and software). The allocation of tasks to factors determines the task content of production.

Automation enables some of the tasks previously performed by labor to be produced by capital. As a recent example, advances in robotics technologies since the 1980s have allowed firms to automate a wide range of production tasks in manufacturing, such as machining, welding, painting, and assembling, that were performed manually (Ayres and Miller 1983; Groover, Weiss, Nagel, and Odrey 1986; Acemoglu and Restrepo 2018b). The set of tasks involved in producing a product is not constant over time, and the introduction of new tasks can be a major source of labor demand as well as productivity. In textiles, examples of new laborintensive tasks include computerized designs, new methods of market research, and various managerial activities for better targeting of demand and cost saving. By changing the allocation of tasks to factors, both automation and the introduction of new tasks affect the task content of production.

Tasks are thus the fundamental unit of production, and the factors of production contribute to output by performing these tasks. In contrast, the canonical approach in economics bypasses tasks and directly posits a production function of the form  $Y = F(A^K K, A^L L)$ , which additionally imposes that all technological change takes a factor-augmenting form. There are three related reasons we prefer our conceptual framework. First, the canonical approach lacks descriptive realism. Advances in robotics, for example, do not make capital or labor more productive, but expand the set of tasks that can be produced by capital. Second, capital-augmenting technological change (an increase in  $A^K$ ) or labor-augmenting technological change (an increase in  $A^L$ ) corresponds to the relevant factor becoming *uniformly more productive in all tasks*, which, we will show, ignores potentially important changes in the task content of production. Third, and most importantly, we will also see that the quantitative and qualitative implications of factor-augmenting technological advances are different from those of technologies that change the task content of production. Focusing just on factor-augmenting technologies can force us into misleading conclusions.

### **Tasks and Production**

We present our task-based framework by first describing the production process in a single-sector economy.<sup>2</sup> Suppose that production combines the output of a range of tasks, and that the tasks are indexed by z and normalized to lie between N-1 and N, as shown in Figure 1.<sup>3</sup> Tasks can be produced using capital or labor. Tasks with z > I are not automated, and can only be produced with labor, which has a wage rate W. Tasks  $z \le I$  are automated and can be produced with capital, which has a rental rate R, as well as labor. We assume that labor has both a comparative and an absolute advantage in higher indexed tasks. An increase in I therefore represents the introduction of an automation technology, or *automation* for short. An increase in N, on the other hand, corresponds to the introduction of new labor-intensive tasks or *new tasks* for short. In addition to automation (I) and introduction of new tasks (N), the state of technology for this sector depends on  $A^L$  (labor-augmenting technology) and  $A^K$ (capital-augmenting technology), which increase the productivities of these factors in all tasks.

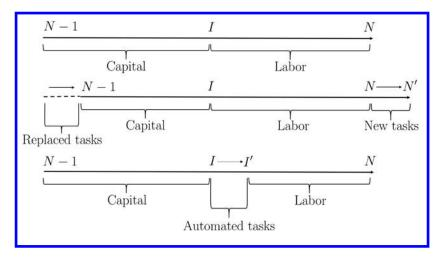
Let us assume that it is cost-minimizing for firms to use capital in all tasks that are automated (all  $z \le I$ ) and to adopt all new tasks immediately. This implies an allocation of tasks to factors as summarized in Figure 1, which also shows how automation and new tasks impact this allocation.

<sup>&</sup>lt;sup>2</sup>This also describes the production process in a sector situated in a multisector economy, with the only difference being that, in that case, changes in technology impact relative prices and induce reallocation of capital and labor across sectors. We discuss these relative price and reallocation effects below.

<sup>&</sup>lt;sup>3</sup>Namely, the production function takes the form  $Y = \left(\int_{N-1}^{N} Y(z)^{\frac{\sigma-1}{\sigma}}\right)^{\frac{\sigma}{\sigma-1}}$ , where Y(z) is the output of task z. The assumption that tasks lie between N-1 and N is adopted to simplify the exposition. Nothing major changes if we instead allow tasks to lie on the interval between 0 and N. The online Appendix presents more detail on underlying assumptions and on derivations of results that follow throughout the discussion.

## Figure 1

# The Allocation of Capital and Labor to the Production of Tasks and the Impact of Automation and the Creation of New Tasks



#### Source: Authors.

*Note:* The figure summarizes the allocation of tasks to capital and labor. Production requires the completion of a range of tasks, normalized to lie between N-1 and N. Tasks above I are not automated, and can only be produced with labor. Tasks below I are automated and will be produced with capital. An increase in I represents the introduction of automation technology or automation for short. An increase in N corresponds to the introduction of new labor-intensive tasks or new tasks for short.

Following the same steps as in Acemoglu and Restrepo (2018a), output can be represented as a constant elasticity of substitution (CES) function of capital and labor:

$$Y = \Pi(I, N) \left( \Gamma(I, N)^{\frac{1}{\sigma}} (A^L L)^{\frac{\sigma-1}{\sigma}} + (1 - \Gamma(I, N))^{\frac{1}{\sigma}} (A^K K)^{\frac{\sigma-1}{\sigma}} \right)^{\frac{\sigma}{\sigma-1}}.$$

As in the canonical model, we have production as a function of the quantities of labor and capital, L and K. The labor-augmenting technology term  $A^L$  and the capital-augmenting term  $A^K$  increase the productivity of labor and capital in all tasks they currently produce. The elasticity of substitution between tasks,  $\sigma$ , determines how easy it is to substitute one task for another, and is also the (derived) elasticity of substitution between capital and labor.

The crucial difference from the canonical model is that the share parameters of this constant-elasticity-of-substitution function depend on automation and new tasks. The share parameter for labor,  $\Gamma(I, N)$ , is the labor task content of production, which represents the share of tasks performed by labor relative to capital (adjusted for differences in labor and capital productivity across these tasks). Conversely,  $1 - \Gamma(I, N)$  is the capital task content of production. Hence, an increase in  $\Gamma(I, N)$ 

shifts the task content of production in favor of labor and against capital. In the special case where  $\sigma = 1$ ,  $\Gamma(I, N) = N - I$ . More generally,  $\Gamma(I, N)$  is always increasing in N and decreasing in I. This, in particular, implies that automation (greater I) shifts the task content of production against labor because it entails capital taking over tasks previously performed by labor. In contrast, new labor-intensive tasks shift the task content of production in favor of labor.<sup>4</sup> Finally, automation and new tasks not only change the task content of production but also generate productivity gains by allowing the allocation of (some) tasks to cheaper factors. The term  $\prod(I, N)$ , which shows up as total factor productivity, represents these productivity gains.

The labor share, given by wage bill (WL) divided by value added (Y), can be derived as:

$$s^{L} = \frac{1}{1 + \frac{1 - \Gamma(I, N)}{\Gamma(I, N)} \left(\frac{R/A^{K}}{W/A^{L}}\right)^{1 - \sigma}}$$

This relationship, which will be relied upon extensively in the rest of the paper, clarifies the two distinct forces shaping the labor share (in an industry or the entire economy). As is standard, the labor share depends on the ratio of effective factor prices,  $W/A^L$  and  $R/A^K$ . Intuitively, as effective wages rise relative to effective rental rates of capital, the price of tasks produced by labor increases relative to the price of tasks produced by capital, and this generates a *substitution effect* across tasks. This is the only force influencing the labor share in the canonical model. Its magnitude and size depend on whether  $\sigma$  is greater than or less than 1. For example, when tasks are complements ( $\sigma < 1$ ), an increase in the effective wage raises the cost share of tasks produced by labor. The opposite happens when  $\sigma > 1$ . When  $\sigma = 1$ , we obtain a Cobb–Douglas production function and the substitution effect vanishes because the share of each task in value added is fixed.

More novel are the effects of the task content of production,  $\Gamma(I, N)$ , on the labor share. Intuitively, as more tasks are allocated to capital instead of labor, the task content shifts against labor and the labor share will decline unambiguously. Our model thus predicts that, independently from the elasticity of substitution  $\sigma$ , automation (which changes the task content of production against labor) will reduce the labor share in the industry, while new tasks (which alter the task content of production in favor of labor) will increase it.

<sup>&</sup>lt;sup>4</sup>Our exposition assumes that the task content of production does not depend on factor-augmenting technologies or the supply of capital or labor. This will be the case when it is cost-minimizing for firms in this sector to use capital in all tasks that are automated (all  $z \le I$ ) and use all new tasks immediately. The online Appendix presents the underlying assumptions on technology and factor supplies that ensures this is the case. When this assumption does not hold (for example, because of very large changes in factor-augmenting technologies or factor supplies), the allocation of tasks to factors will change with factor supplies and factor-augmenting technologies. Even in this case, the impact of factor-augmenting technologies on the task content will be small relative to the productivity gains from these technologies.

## **Technology and Labor Demand**

We now investigate how technology changes labor demand. We focus on the behavior of the wage bill, *WL*, which captures the total amount employers pay for labor. Recall that

Wage bill = Value added × Labor share.

Changes in the wage bill will translate into some combination of changes in employment and wages, and the exact division will be affected by the elasticity of labor supply and labor market imperfections, neither of which we model explicitly in this paper (for discussion, see Acemoglu and Restrepo 2018a, 2018b).

We use this relationship to think about how three classes of technologies impact labor demand: automation, new tasks, and factor-augmenting advances. Consider the introduction of new automation technologies (an increase in *I* in Figure 1). The impact on labor demand can be represented as:

> Effect of automation on labor demand = Productivity effect + Displacement effect.

The *productivity effect* arises from the fact that automation increases value added, and this raises the demand for labor from non-automated tasks. If nothing else happened, labor demand of the industry would increase at the same rate as value added, and the labor share would remain constant. However, automation also generates a *displacement effect*—it displaces labor from the tasks previously allocated to it—which shifts the task content of production against labor and always reduces the labor share. Automation therefore increases the size of the pie, but labor gets a smaller slice. There is no guarantee that the productivity effect is greater than the displacement effect; some automation technologies can reduce labor demand even as they raise productivity.<sup>5</sup>

Hence, contrary to a common presumption in popular debates, it is not the "brilliant" automation technologies that threaten employment and wages, but "so-so technologies" that generate small productivity improvements. This is because the positive productivity effect of so-so technologies is not sufficient to offset the decline in labor demand due to displacement. To understand when this is likely to be the case, let us first consider where the productivity gains from automation are coming from. These are not a consequence of the fact that capital and labor are becoming more productive in the tasks they are performing, but follow from the ability of firms to use cheaper capital in tasks previously performed by labor. The productivity effect of

<sup>&</sup>lt;sup>5</sup>Indeed, in Acemoglu and Restrepo (2018b), we show that industrial robots, a leading example of automation technology, are associated with lower labor share and labor demand at the industry level and lower labor demand in local labor markets exposed to this technology. This result is consistent with a powerful displacement effect that has dominated the productivity effect from this class of automation technologies.

automation is therefore proportional to cost-savings obtained from such substitution. The greater is the productivity of labor in tasks being automated relative to its wage and the smaller is the productivity of capital in these tasks relative to the rental rate of capital, the more limited the productivity gains from automation will be. Examples of so-so technologies include automated customer service, which has displaced human service representatives but is generally deemed to be low quality and thus unlikely to have generated large productivity gains. They may also include several of the applications of artificial intelligence technology to tasks that are currently challenging for machines.

Different technologies are accompanied by productivity effects of varying magnitudes, and hence, we cannot presume that one set of automation technologies will impact labor demand in the same way as others. Likewise, because the productivity gains of automation depend on the wage, the net impact of automation on labor demand will depend on the broader labor market context. When wages are high and labor is scarce, automation will generate a strong productivity effect and will tend to raise labor demand. When wages are low and labor is abundant, automation will bring modest productivity benefits and could end up reducing labor demand. This observation might explain why automation technologies adopted in response to the scarcity of (middle-aged) production workers in countries where the labor force is aging rapidly, such as Germany, Japan, and South Korea, appear to have more positive effects than in the United States (on cross-country patterns, see Acemoglu and Restrepo 2018e; on the effect of robots in the United States, see Acemoglu and Restrepo 2018b; in Germany, see Dauth, Findeisen, Suedekum, and Woessner 2018). It also suggests a reinterpretation of the famous Habakkuk hypothesis that the faster growth of the 19th-century US economy compared to Britain was due to its relative scarcity of labor (Habakkuk 1962; for a similar argument in the context of the British Industrial Revolution, see also Allen 2009). Labor scarcity encourages automation, and the high wages it causes help explain why this automation process led to rapid productivity and further wage growth.

Consider next the effect of the introduction of new tasks on the wage bill, which is captured by an increase in N in our framework. This expands the set of tasks in which humans have a comparative advantage, and its effect can be summarized as:

Effect of new tasks on labor demand = Productivity effect + Reinstatement effect.

The *reinstatement effect* captures the change in the task content of production, but now in favor of labor as the increase in *N* reinstates labor into new tasks. This change in task content always increases the labor share. It also improves productivity as new tasks exploit labor's comparative advantage. The resulting productivity improvement, together with the change in task content, ensures that labor demand always increases following the introduction of new tasks. Finally, as we claimed previously, the implications of factor-augmenting technologies are very different from those of automation and new tasks, because they do not change the task content of production. In particular,

Effect of factor-augmenting technologies on labor demand = Productivity effect + Substitution effect.

With factor-augmenting technological improvements, either labor or capital becomes more productive in all tasks, making the productivity effect proportional to their share in value added.

Factor-augmenting technologies also impact labor demand via the substitution effect introduced above, which changes the labor share but does not alter the task content of production. Available estimates of  $\sigma$  place this parameter to be less than but close to 1, which implies that the substitution effects of factor-augmenting technologies are small relative to their productivity effects.

In summary, in contrast to automation and new tasks that can generate significant displacement and reinstatement effects, factor-augmenting technologies affect labor demand mostly via the productivity effect and have a relatively small impact on the labor share. As a result, they are unlikely to generate a lower labor demand from technological advances: capital-augmenting technologies always increase labor demand, and labor-augmenting technologies do the same for plausible parameter values, in particular, so long as  $\sigma > 1 - s^L$  (Acemoglu and Restrepo 2018c).<sup>6</sup>

## Tasks, Production, and Aggregate Labor Demand

We now embed the model of tasks and production in an economy with multiple industries and investigate how technology changes aggregate labor demand by characterizing the behavior of the (economy-wide) wage bill. In our multisector economy we have:

Wage bill = GDP ×  $\sum_{i \in \mathcal{I}}$  Labor share sector *i* × Share of value added in sector *i*.

The multisector perspective offers an additional margin for adjustment in response to automation, which we refer to as the *composition effect*. Following automation in sector i (an increase in I for that sector) we have:

Effect of automation in i on aggregate labor demand = Productivity effect + Displacement effect

+ Composition effect.

<sup>&</sup>lt;sup>6</sup>Many other technologies share the feature that they do not impact the task content of production. For example, improvements in the quality or productivity of equipment in any subset of already-automated tasks in (N - 1, I) (what, in Acemoglu and Restrepo 2018d, we call a "deepening of automation") will have an impact on labor demand identical to capital-augmenting technologies. These technologies do not change the allocation of tasks to factors (as a new piece of equipment is replacing an older one), and so they affect labor demand mostly through the productivity effect.

The first two effects are the same as above—the productivity effect represents the impact of automation in sector i on GDP, while the displacement effect represents the change in the task content of production sector i (which affects the labor share within this sector). These effects are scaled by the size of sector i, since larger sectors will have larger aggregate effects.

The composition effect, which was absent when we were focusing on the effect of automation in a one-sector economy, captures the implications of sectoral reallocations (changes in the share of value-added across sectors). For example, automation in sector i may reallocate economic activity towards sector j (depending on demand elasticities and input-output linkages). This reallocation contributes positively to aggregate labor demand when sector j has higher labor share than the contracting sector i, and negatively when the opposite holds.

A similar decomposition applies to new tasks. Following the introduction of new tasks in sector i (an increase in N for that sector), we have:

Effect of new tasks in *i* on aggregate labor demand = Productivity effect

+ Reinstatement effect

+ Composition effect,

where the new feature is again the composition effect.

The mechanization of agriculture in the United States illustrates how these forces jointly determine the behavior of aggregate labor demand. Data from Budd (1960) show that between 1850 and 1910, the replacement of manual labor by horsepowered reapers and harvesters in agriculture coincided with a sharp decline in the labor share of value in this sector, from 33 to 17 percent—a telltale sign of the displacement effect created by mechanization. Meanwhile, despite rapid mechanization of agriculture, at the time making up one-third of the US economy, two forces combined to generate an increase in aggregate labor demand. First, and in part as a consequence of mechanization, value-added and employment were reallocated from agriculture to the industrial sector. This created a powerful composition effect, as industry was (and still continues to be) much more labor intensive than agriculture. In addition, the labor share within the industrial sector rose further during this process, from 47 percent in 1850 to 55 percent by 1890. This change in industry labor share signals the presence of a powerful reinstatement effect created by the introduction of new labor-intensive jobs in this sector. This interpretation is consistent with significant growth in new factory jobs in farm equipment (Olmstead and Rhode 2001), cotton milling (Rasmussen 1982), and subsequently clerical occupations in trade and manufacturing industries (Goldin and Katz 2008; Michaels 2007).

Finally, the effects of factor-augmenting technologies in a multi-industry context can be analyzed similarly. Although they too generate composition effects and may affect aggregate labor demand via this channel, factor-augmenting technologies still have no impact on the task content of production. Absent powerful composition effects, they continue to affect labor demand mostly via their productivity effect.

## Sources of Labor Demand Growth in the United States

We now use our framework to shed light on the factors that have shaped the evolution of US labor demand since World War II. To do this, we develop a decomposition of observed changes in the total wage bill in the economy. Our decomposition requires data on industry value added, factor payments, and labor shares. The change in aggregate wage bill between two periods can be decomposed (as we show in the online Appendix) as:

Change in aggregate wage bill = Productivity effect + Composition effect + Substitution effect + Change in task content.

The productivity effect is the sum of the contributions from various sources of technology to value added and thus GDP. Correspondingly, in our empirical exercise we measure this effect using changes in (log) GDP per capita.

The composition effect captures changes in labor demand resulting from reallocation of value added across sectors. As discussed in the previous section, this is related to the gap between the labor share of contracting and expanding sectors. In our empirical exercise, we measure it as the sum of the change in the value-added share of an industry weighted by its labor share (if all sectors had the same labor share, this term would be equal to zero). The composition effect includes not only the sectoral reallocation brought by new technologies but also changes in value added across sectors resulting from structural transformations and sectoral reallocation due to preferences (for example, Herrendorf, Rogerson, and Valentinyi 2013; Hubmer 2018; Aghion, Jones, and Jones 2017), differences in factor intensities (for example, Acemoglu and Guerrieri 2008), differential sectoral productivity growth (for example, Ngai and Pissarides 2007), or international trade in final goods (for example, Autor, Dorn, and Hanson 2013).

The substitution effect is an employment-weighted sum of the substitution effects of industries, and thus depends on industry-level changes in effective factor prices and the elasticity of substitution  $\sigma$  (as shown in the earlier expression for the labor share). To estimate the substitution effect in an industry, we choose as our baseline Oberfield and Raval's (2014) estimate of the elasticity of substitution between capital and labor,  $\sigma = 0.8$ .<sup>7</sup> In addition, we utilize information on sectoral factor prices from the Bureau of Economic Analysis, Bureau of Labor Statistics, and the national income and product accounts. To convert observed factor prices into effective ones, we start with a benchmark where  $A_i^L/A_i^K$  grows at a common rate equal to average labor productivity, which we take to be 2 percent a year between

<sup>&</sup>lt;sup>7</sup>We show in the online Appendix that the results are very similar for reasonable variations in  $\sigma$ . Note also that the relevant  $\sigma$  is the elasticity of substitution between capital and labor at the industry level. This is greater than the firm-level elasticity, estimated to be between 0.4 and 0.7 (for example, Chirinko, Fazzari, and Meyer 2011) because of output substitution between firms. Note also that our framework, in particular the central role of changes in the task content of production, makes it clear that this elasticity of substitution cannot be estimated from aggregate data.

1947 and 1987 and 1.46 percent a year between 1987 and 2017. The motivation for this choice is that, if all technological progress were labor-augmenting, this would be the rate of growth in  $A_i^L$  required to match the behavior of labor productivity.<sup>8</sup>

The change in task content is given by an employment-weighted sum of the changes in task content of production of industries. We estimate industry-level change in task content as the residual change in labor share (observed directly in the data) that cannot be explained by the substitution effect. Namely,

Change in task content in i = Percent change in labor share in i- Substitution effect in i.

Intuitively, with competitive factor and product markets, the change in task content of production and the substitution effect are the only forces affecting the labor share of an industry. Hence, changes in task content can be inferred once we have estimates of the substitution effect.

Under additional assumptions, we can also separate the change in task content into its two components: the displacement and reinstatement effects. Assume that an industry will not simultaneously undertake automation and introduce new tasks (this is implied, for example, by the directed technological change reasoning in Acemoglu and Restrepo 2018a, where depending on factor prices, an industry will engage in one type of innovation or the other). Then, when the labor share of an industry declines beyond what one would expect based on factor prices, we estimate a positive displacement effect resulting from automation in that industry. Conversely, when the labor share in an industry rises beyond what one would expect based on factor prices, we estimate a positive reinstatement effect, attributed in our model to the introduction of new tasks. Motivated by this reasoning, we compute the displacement effect as the five-year moving average of the change in task content for industries with a negative change, and the reinstatement effect as the five-year moving average of the change in task content for industries with a positive change. The five-year time window is chosen to minimize the influence of measurement error in industry labor shares. To the extent that there are simultaneous introduction of new automation technologies and new tasks in a given industry within a five-year period, our estimates will be lower bounds both for the displacement and reinstatement effects.

#### Sources of Labor Demand: 1947–1987

We first apply this decomposition to data from the four decades following World War II, from 1947 to 1987. For this period, we have data from the Bureau of

<sup>&</sup>lt;sup>8</sup>Our estimates for the growth rate of  $A_i^L/A_i^K$  should be interpreted as upper bounds, since in general growth in GDP per worker will be driven not just by labor-augmenting technological changes. Because in our main exercise  $\sigma < 1$ , this implies that we are also understating the importance of displacement effects in reducing the task content of production. Nevertheless, reasonable variations on the growth rate of  $A_i^L/A_i^K$  have small impacts on our decomposition results, as we show in the online Appendix.

Economic Analysis for 58 industries on value added and labor shares.<sup>9</sup> We combine these with data from the national income and product accounts on quantities of capital and labor in each industry to obtain measures of factor prices. We consolidate the data into 43 industries that covered the private sector and can be tracked consistently over time and across sources.

Figure 2 presents the evolution of the labor share for six broad sectors: construction, services, transportation, manufacturing, agriculture, and mining. Except for mining and transportation—two small sectors accounting for 10 percent of GDP there are no significant declines in labor shares in these broad sectors in this time period. In fact, the labor share in manufacturing and services increased modestly during this period. The bottom panel of the figure shows the evolution of the share of value added of these sectors and confirms the secular reallocation from manufacturing towards services starting in the late 1950s.

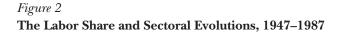
Figure 3 presents our decomposition using the 43 industries in our sample. We have divided the wage bill by population, so that changes in population do not confound the effects we are focusing on. The top panel in Figure 3 shows that wage bill per capita grew at 2.5 percent per year during this period. The rapid and steady growth of the wage bill during this period is largely explained by the productivity effect (2.4 percent per year). The substitution and composition effects are small, and during this period changes in the task content of production are small as well.

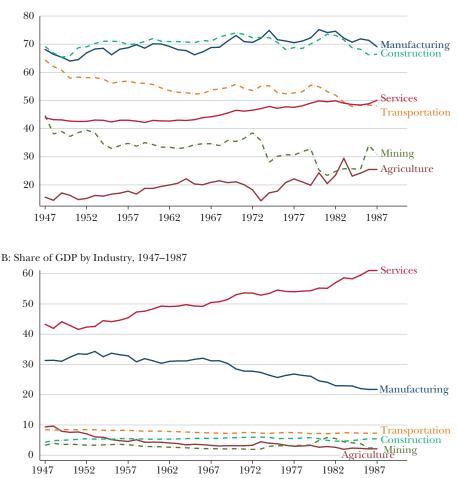
The middle panel of Figure 3 shows that, even though the overall change in the task content of production during this period is small, there is considerable displacement and reinstatement. Between 1947 and 1987, the displacement effect reduced labor demand at about 0.48 percent per year, but simultaneously, there was an equally strong reinstatement effect, equivalent to an increase in labor demand of 0.47 percent per year. The bottom panel of Figure 3 depicts a similar pattern in manufacturing, where the overall change in task content was also small, while displacement and reinstatement effects were substantial. In sum, our findings suggest that during the four decades following World War II there was plenty of automation, but this was accompanied by the introduction of new tasks (or other changes increasing the task content of production in favor of labor) in both manufacturing and the rest of the economy that counterbalanced the adverse labor demand consequences of automation.

#### Sources of Labor Demand: 1987–2017

For the 1987–2017 period, we use data from the Bureau of Economic Analysis for 61 industries covering the private sector and complement them with data from

<sup>&</sup>lt;sup>9</sup>Our measure of labor demand is given by the wage bill in the private sector and thus excludes selfemployment income. This avoids the need for apportioning self-employment income between labor and capital. Elsby, Hobijn, and Sahin (2013) explore this issue in detail and conclude that labor income from self-employment has either declined or remained constant as a share of total labor income over this period. This implies that labor share inclusive of self-employment income likely declined by even more, and thus, if anything, focusing on the labor share in the private sector understates the overall decline in labor demand.





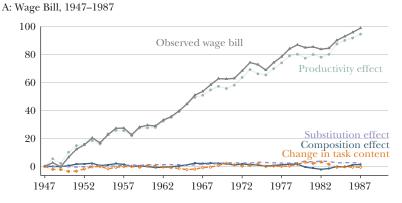
A: Labor Share within Each Industry, 1947-1987

*Source:* Authors using data from the US Bureau of Economic Analysis industry accounts. *Note:* The top panel shows the labor share in value added in services, manufacturing, construction, transportation, mining and agriculture between 1947 and 1987, while the bottom panel shows the share of value added in these sectors relative to GDP.

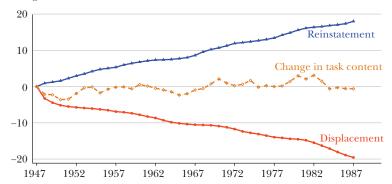
the Bureau of Labor Statistics on factor prices. The top panel of Figure 4 presents the evolution of the labor share for the same six broad sectors used above. In contrast to the 1947–1987 period, there is a sizable decline in the labor share in manufacturing and construction. The drop in the labor share for mining continues at a similar pace. The bottom panel of the figure shows the continued reallocation of economic activity from manufacturing to services.

The top panel of Figure 5 shows a striking slowdown in the growth of labor demand between 1987 and 2017. The wage bill per capita grew at a modest

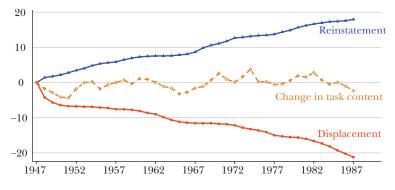
## *Figure 3* Sources of Changes in Labor Demand, 1947–1987



B: Change in Task Content of Production, 1947-1987



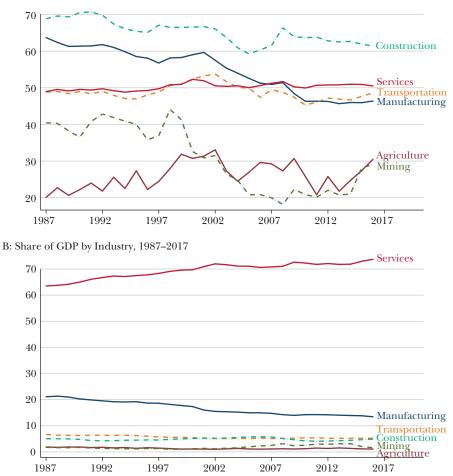
C: Manufacturing Task Content of Production, 1947-1987



Source: Authors' calculations.

*Note:* The top panel presents the decomposition of the wage bill divided by population between 1947 and 1987. The middle and bottom panels present our estimates of the displacement and reinstatement effects for the entire economy and the manufacturing sector, respectively. See text for the details of the estimation of the changes in task content and displacement and reinstatement effects.



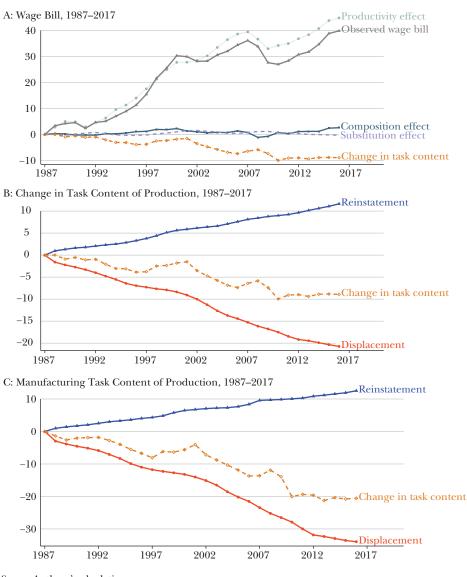


A: Labor Share within Each Industry, 1987-2017

*Source:* Authors using data from the US Bureau of Economic Analysis industry accounts and the Bureau of Labor Statistics.

*Note:* The top panel shows the labor share in value added in services, manufacturing, construction, transportation, mining, and agriculture between 1987 and 2017, while the bottom panel shows the share of value added in these sectors relative to GDP.

1.33 percent per year during the entire period and essentially stagnated since 2000. The first factor accounting for the deceleration of labor demand during this period is the slowdown of productivity growth (1.54 percent per year compared to 2.4 percent in 1947–1987). The second factor contributing to slower wage bill growth, especially after the late 1990s, is a significant negative shift in the task content of production against labor (of 0.35 percent per year), which caused labor



## *Figure 5* Sources of Changes in Labor Demand, 1987–2017

Source: Authors' calculations.

*Note:* The top panel presents the decomposition of wage bill divided by population between 1987 and 2017. The middle and bottom panels present our estimates of the displacement and reinstatement effects for the entire economy and the manufacturing sector, respectively. See text for the details of the estimation of the changes in task content and displacement and reinstatement effects.

demand to decouple from productivity. Cumulatively, changes in the task content of production reduced labor demand by 10 percent during this period.

The middle and bottom panels of Figure 5 show that, relative to the earlier period, the change in task content is driven by a deceleration in the introduction

of technologies reinstating labor (reinstatement increased labor demand only by 0.35 percent per year compared to 0.47 percent in 1947–1987) and an acceleration of displacement (displacement reduced labor demand by 0.7 percent per year compared to 0.48 percent in 1947–1987). This pattern is particularly pronounced in manufacturing, where the displacement effect reduced labor demand at about 1.1 percent per year or about 30 percent cumulatively. These results are consistent with Elsby, Hobijn, and Sahin (2013), who document the important role of withinindustry changes that are uncorrelated with factor prices in accounting for the aggregate behavior of the labor share. The change in the balance between displacement and reinstatement also corroborates the findings of Autor and Salomons (2018), who find that technological improvements after 1980 have been associated with declines in the labor share while those in the previous decades have not been.

Finally, the top panel also shows that the composition and substitution effects had a very limited impact on the wage bill. Although there is a sizable shift away from manufacturing, which is itself not unrelated to automation in this sector as well as to import competition, the resulting composition effects are small because the labor share in manufacturing is similar to that in the expanding service industries (see the top panel of Figure 4). These findings highlight that unlike the 19th-century mechanization of agriculture, there are no powerful composition effects contributing to labor demand. Even more importantly, there appears to be no equivalent of the powerful reinstatement effects that accompanied the mechanization of agriculture.

In summary, the deceleration of labor demand growth over the last 30 years is due to a combination of anemic productivity growth and adverse shifts in the task contents of production owing to rapid automation that is not being counterbalanced by the creation of new tasks.<sup>10</sup>

### What Does the Change in Task Content Capture?

A natural concern is that our estimates of the change in task content capture something different than what might commonly be understood as displacement effects from automation technologies and reinstatement effects of new tasks. Here, we provide additional evidence that our estimates are informative about changes in the task content of production. We focus on the 1987–2017 period where we have measures of automation and can compute proxies for new tasks at the industry

<sup>&</sup>lt;sup>10</sup>In the online Appendix, we verify that this pattern is robust to different values of the elasticity of substitution and to reasonable variations in the rates of factor-augmenting technological changes. Furthermore, we computed the changes in factor-augmenting technologies at the industry level that would be necessary to explain changes in industry labor shares without any change in task content of production. We found that this would require gargantuan changes in factor-augmenting technologies and productivity increases—several multiples larger than the observed increases in total factor productivity during the last seven decades. This exercise underscores the need for major changes in the task content of production to account for the evolution of sectoral labor shares and the wage bill. We also demonstrate in the online Appendix that the order in which the decomposition is carried out (composition effects first and within-industry changes next) does not matter for the results.

level, and then document the correlation between these measures and our estimates of the change in the task content of production.

We have three measures of industry-level automation technologies. The proxies are: 1) the adjusted penetration of robots measure from Acemoglu and Restrepo (2018b) for 19 industries, which are then mapped to our 61 industries; 2) the share of routine jobs in an industry in 1990, where we define routine jobs in an occupation as in Acemoglu and Autor (2011) and then project these across industries according to the share of the relevant occupation in the employment of the industry in 1990 (see also vom Lehn 2018); and 3) the share of firms (weighted by employment) across 148 detailed manufacturing industries using automation technologies, which include automatic guided vehicles, automatic storage and retrieval systems, sensors on machinery, computer-controlled machinery, programmable controllers, and industrial robots.<sup>11</sup>

Table 1 reports the estimates of the relationship between the change in task content of production between 1987 and 2017 and the proxies for automation technologies and new tasks; each row and column corresponds to a different regression model. The table shows that with all these proxies there is the expected negative relationship between higher levels of automation and our measure of changes in the task content of production in favor of labor (see also visual representations of these relationships in the online Appendix). These negative relationships remain very similar when we add various control variables, including, in column 1, a dummy for the manufacturing sector and, in column 2, imports from China (the growth of final goods imports from China as in Autor, Dorn, and Hanson 2013; Acemoglu, Autor, Dorn, Hanson, and Price 2016) and a measure of offshoring of intermediate goods (Feenstra and Hanson 1999; Wright 2014). Consistent with our conceptual framework, changes in task content are unrelated to imports of final goods from China, but are correlated with offshoring, which often involves the offshoring of labor-intensive tasks (Elsby, Hobijn, and Sahin 2013). Controlling for offshoring does not change the relationship we report in Table 1 because offshoring is affecting a different set of industries than our measures of automation (see the online Appendix).

We also looked at a series of proxies for the introduction of new tasks across industries, and how they are correlated with our measure of the change in task content for 1987–2017. Our four proxies for new tasks are: 1) the 1990 share of employment in occupations with a large fraction of new job titles, according to the 1991 *Dictionary of Occupational Titles* compiled by Lin (2011); 2) the 1990 share of employment in occupations with a large number of "emerging tasks" according to O\*NET, which correspond to tasks that workers identify as becoming increasingly

<sup>&</sup>lt;sup>11</sup>These data are from the Survey of Manufacturing Technologies, and are available in 1988 and 1993 for 148 four-digit SIC industries which are all part of the following three-digit manufacturing sectors: fabricated metal products; nonelectrical machinery, electric and electronic equipment; transportation equipment; and instruments and related products (Doms, Dunne, and Troske 1997). For this exercise, we computed measures for the change in task content of these four-digit manufacturing industries using detailed data from the Bureau of Economic Analysis input-output tables for 1987 to 2007.

	Raw data (1)	Controlling for manufacturing (2)	Controlling for Chinese import and offshoring (3)
Proxies for automation technologies:			
Adjusted penetration of robots, 1993-2014	-1.404 (0.377)	-0.985 (0.369)	-1.129 (0.362)
Observations	(0.377) 61	(0.309)	(0.302)
$R^2$	0.18	0.21	0.27
Share of routine jobs in industry, 1990	-0.394	-0.241	-0.321
	(0.122)	(0.159)	(0.164)
Observations	61	61	61
$R^2$	0.14	0.19	0.27
Share of firms using automation	-0.390		-0.397
technologies, 1988–1993 (SMT data)	(0.165)		(0.166)
Observations	148		148
$R^2$	0.08		0.09
Proxies for new tasks:			
Share of new job titles, based on 1991 DOT*	1.609	1.336	1.602
and 1990 employment by occupation	(0.523)	(0.530)	(0.541)
Observations	61	61	61
$R^2$	0.12	0.23	0.32
Number of emerging tasks, based on 1990	8.423	7.108	7.728
employment by occupation	(2.261)	(2.366)	(2.418)
Observations	61	61	61
$R^2$	0.14	0.25	0.33
Share of employment growth between 1990	2.121	1.638	1.646
and 2016 in new occupations	(0.723)	(0.669)	(0.679)
Observations	61	61	61
$R^2$	0.08	0.20	0.26
Percent increase in number of occupations	0.585	0.368	0.351
represented in industry	(0.156)	(0.207)	(0.215)
Observations	61	61	61
$R^2$	0.14	0.19	0.25

## Table 1

# Relationship between Change in Task Content of Production and Proxies for Automation and New Tasks

#### Source: Authors.

*Note:* The table reports estimates of the relationship between the change in task content of production between 1987 and 2017 and proxies for automation technologies and new tasks. Each row and column corresponds to a different regression model. Column 1 reports estimates of the bivariate relationship between change in task content of production and the indicated proxy at the industry level. Column 2 includes a dummy for manufacturing industries as a control. In addition, Column 3 controls for the increase in Chinese imports (defined as the increase in imports relative to US consumption between 1991 and 2011, as in Acemoglu et al. 2016) and the increase in offshoring (defined as the increase in the share of imported intermediates between 1993 and 2007, as in Feenstra and Hanson 1999). Except for the third row, which uses the Survey of Manufacturing Technologies (SMT), all regressions are for the 61 industries used in our analysis of the 1987–2017 period. When using the SMT, the regressions are for 148 detailed manufacturing industries. Standard errors robust against heteroskedasticity are in parenthesis. When using the measure of robot penetration, we cluster standard errors at the 19 industries for which this measure is available. \*The DOT is the *Dictionary of Occupational Titles*.

important in their jobs; 3) the share of employment growth in an industry accounted for by "new occupations," defined as occupations that were not present in that industry in 1990 but are present in 2016; and 4) the percent increase in the number of occupations in an industry between 1990 and 2016. The first two measures are projected onto industries using the share of these occupations in industry employment in 1990. All four of these measures are meant to capture major changes in the types of activities performed in occupations (then mapped to industries) or the introduction of certain new activities into an industry. We thus expect the correlations between these proxies for new tasks and our measure of changes in task content in favor of labor to be positive and significant, and they are. These results hold regardless of whether or not we include additional controls in columns 2 and 3 of Table 1.

These correlations bolster the interpretation that our estimates of changes in task content of production contain valuable information on displacement from automation technologies and reinstatement from the introduction of new tasks.

## **Confounding Factors**

Our approach has been predicated on competitive markets and has also abstracted from various other changes potentially affecting US labor markets. We now briefly discuss these issues.

First, as we have already noted, trade in final goods should have no impact on our estimates of the change in the task content of production (because they will affect prices and sales, which are captured by our productivity effect, and they induce sectoral reallocations, which are part of our composition effects). This is confirmed by our results in Table 1. Offshoring, on the other hand, will directly change the task content of production because it involves the replacement of some labor-intensive tasks by services from abroad (Grossman and Rossi-Hansberg 2008). Our estimates in Table 1 are consistent with this, but also show that offshoring does not change the quantitative or qualitative relationship between various measures of automation and our estimates of the change in the task content of production.

Second, as also noted above, sectoral reallocations resulting from structural transformation do not affect the task content of production either and are part of our composition effects. The fact that these composition effects are small suggests that these sectoral reallocations have not been a major factor in the slowdown in labor demand and changes in labor share in national income.

Third, we have abstracted from the presence of workers with different skills, and thus a potential question is whether changes in the skill composition of the workforce would affect our estimates of the change in the task content of production. The answer is "no," provided that industry-level factor payments are well-measured. Hence, as long as the increase in the wage bill caused by skill upgrading in a sector is factored in, this compositional change does not cause a shift in the task content of production. An implication is that secular changes such as population aging and increased female labor force participation, though they will affect the composition of the workforce and factor prices, should not confound our estimates of changes in task content of production. Fourth, changes in factor supplies should also have no impact provided that our estimates of the substitution effect (which form the basis of our estimates of the change in the task content of production) remain accurate.

In contrast to these factors, deviations from competitive labor or product markets would potentially confound our estimates of task content. Particularly worth noting are deviations from competitive labor markets. If the supply side of the market is determined by bargaining or other rent-sharing arrangements, then our approach still remains valid provided that firms are on their labor demand curve (for overall labor or for different types of labor in the presence of heterogeneity). This is because our analysis only uses information from the labor demand side, so whether workers are along a well-defined labor supply curve is not important. On the other hand, changes in the extent of monopsony and bilateral bargaining and holdup problems forcing firms off their labor demand curve would potentially confound our estimates. A similar confounding would result if there are changing product market markups. Though these issues are important, they are beyond the scope of the current paper and are some of the issues we are investigating in ongoing work.

## What Explains the Changing Nature of Technology and Slow Productivity Growth Since 1987?

Our results suggest that it is the combination of adverse shifts in the task content of production—driven by accelerated automation and decelerating reinstatement—and weak productivity growth that accounts for the sluggish growth of labor demand over the last three decades and especially since 2000. Why has the balance between automation and new tasks changed recently? Why has productivity growth been so disappointing despite the acceleration in automation technologies? Though we do not have complete answers to these questions, our conceptual framework points to a number of ideas worth considering.

There are two basic reasons why the balance between automation and new tasks may have changed. First, the innovation possibilities frontier linking these two types of technological change may have shifted, facilitating further automation and making the creation of new tasks more difficult (for a formal analysis, see Acemoglu and Restrepo 2018a). For example, new general-purpose technologies based on advances in hardware and software may have made further automation cheaper, or we may have run out of ideas for generating new high-productivity (labor-intensive) tasks. We find a second reason for a change in this balance more plausible: that is, the US economy may have moved along a given innovation possibilities frontier because incentives for automation have increased and those for creating new tasks have declined. Several factors may push in this direction. The US tax code aggressively subsidizes the use of equipment (for example, via various tax credits and accelerated amortization) and taxes the employment of labor (for example, via payroll taxes). A tendency towards further (and potentially excessive) automation may have been reinforced by the growing focus on automation and use of artificial intelligence for removing the human element from most of the production

process. This focus has recently been boosted both by the central role that large tech companies have come to play in innovation with their business model based on automation and small workforces, and by the vision of many of the luminaries of the tech world (think of the efforts of Tesla to automate production extensively, which turned out to be very costly). Finally, the declining government support for innovation may have also contributed by discouraging research with longer horizons, which likely further disadvantaged the creation of new tasks (which bear fruit more slowly) relative to automation.

This list of factors may contribute not just to the changing balance between automation and new tasks, but also to the slowdown in productivity growth. First, because new tasks contribute to productivity, slower reinstatement will be associated with slower productivity growth. Therefore, factors tilting the balance against new tasks likely translate into lost opportunities for improved productivity. In addition, slower wage growth resulting from a weak reinstatement effect indirectly makes automation less productive-because productivity gains from automation are increasing in the effective wage in tasks being replaced, and lower wages thus reduce these productivity gains. Second, if innovations in both automation and new tasks are subject to diminishing returns (within a given period of time or over time), a significant change in the balance between these two types of new technologies will push us towards more marginal developments and cause slower productivity growth. Third, as we emphasized earlier, productivity gains from automation could be quite small for so-so technologies-when automation substitutes for tasks in which labor was already productive and capital is not yet very effective. In this light, further automation, especially when it is induced by tax distortions or excessive enthusiasm about automating everything, would take the form of such so-so technologies and would not bring much in productivity gains. Finally, in Acemoglu and Restrepo (2018d), we suggest there may be a mismatch between the available skills of the workforce and the needs for new technologies. This could further reduce productivity gains from automation and hamper the introduction of new tasks, because the lack of requisite skills reduces the efficiency with which new tasks can be utilized.

If the balance between automation and new tasks has shifted inefficiently and if indeed this is contributing to rapid automation, the absence of powerful reinstatement effects, and the slowdown of productivity growth, then there may be room for policy interventions to improve both job creation and productivity growth. These interventions might include removing incentives for excessive automation (such as the preferential treatment of capital equipment) and implementing new policies designed to rebalance the direction of technological change (for a more detailed discussion in the context of artificial intelligence, see Acemoglu and Restrepo 2019).

## **Concluding Remarks**

This paper develops a task-based model to study the effects of different technologies on labor demand. At the center of our framework is the task content of production—measuring the allocation of tasks to factors of production. Automation, by creating a displacement effect, shifts the task content of production against labor, while the introduction of new tasks in which labor has a comparative advantage improves it via the reinstatement effect. These technologies are qualitatively different from factor-augmenting ones, which do not impact the task content of production. For example, automation always reduces the labor share and may reduce labor demand, and new tasks always increase the labor share.

We then show how changes in the task content of production and other contributors to labor demand can be inferred from data on labor shares, value added, and factor prices at the industry level. The main implication of our empirical exercise using this methodology is that the recent stagnation of labor demand is explained by an acceleration of automation, particularly in manufacturing, and a deceleration in the creation of new tasks. In addition, and perhaps reflecting this shift in the composition of technological advances, the economy also experienced a marked slowdown in productivity growth, contributing to sluggish labor demand.

Our framework has clear implications for the future of work, too. Our evidence and conceptual approach support neither the claims that the end of human work is imminent nor the presumption that technological change will always and everywhere be favorable to labor. Rather, they suggest that if the origin of productivity growth in the future continues to be automation, the relative standing of labor, together with the task content of production, will decline. The creation of new tasks and other technologies raising the labor intensity of production and the labor share are vital for continued wage growth commensurate with productivity growth. Whether such technologies will be forthcoming depends not just on our innovation capabilities but also on the supply of different skills, demographic changes, labor market institutions, government policies including taxes and research and development spending, market competition, corporate strategies, and the ecosystem of innovative clusters. We have pointed out some reasons why the balance between automation and new tasks may have become inefficiently tilted in favor of the former-with potentially adverse implications for jobs and productivity-and some directions for policy interventions to redress this imbalance.

#### References

Acemoglu, Daron, and David Autor. 2011. "Skills, Tasks and Technologies: Implications for Employment and Earnings." Chap. 12 in *Handbook* of *Labor Economics*, vol. 4, Part B, edited by David Card and Orley Ashenfelter. Elsevier.

Acemoglu, Daron, David Autor, David Dorn, Gordon H. Hanson, and Brendan Price. 2016. "Import Competition and the Great US Employment Sag of the 2000s." *Journal of Labor Economics* 34(S1): S141–S198.

Acemoglu, Daron, and Veronica Guerrieri. 2008. "Capital Deepening and Nonbalanced Economic Growth." *Journal of Political Economy* 116(3): 476–98.

Acemoglu, Daron, and Pascual Restrepo. 2018a. "The Race Between Machine and Man: Implications of Technology for Growth, Factor Shares, and Employment." *American Economic Review* 108(6): 1488–1542.

Acemoglu, Daron, and Pascual Restrepo. 2018b. "Robots and Jobs: Evidence from US Labor Markets." NBER Working Paper 23285.

Acemoglu, Daron, and Pascual Restrepo. 2018c. "Modeling Automation." *AEA Papers and Proceedings*, 108: 48–53.

Acemoglu, Daron, and Pascual Restrepo. 2018d. "Artificial Intelligence, Automation and Work." NBER Working Paper 24196.

Acemoglu, Daron, and Pascual Restrepo. 2018e. "Demographics and Automation." NBER Working Paper 24421.

Acemoglu,Daron,andPascualRestrepo.2019."The Wrong Kind of AI?Artificial Intelligence and the Future of LaborDemand." NBER Working Paper 25682.

Aghion, Philippe, Benjamin F. Jones, and Charles I. Jones. 2017. "Artificial Intelligence and Economic Growth." NBER Working Paper 23928.

Allen, Robert C. 2009. *The British Industrial Revolution in Global Perspective*. Cambridge University Press.

Autor, David H., David Dorn, and Gordon H. Hanson. 2013. "The China Syndrome: Local Labor Market Effects of Import Competition in the United States." *American Economic Review* 103(6): 2121–68.

Autor, David H., Frank Levy, and Richard J. Murnane. 2003. "The Skill Content of Recent Technological Change: An Empirical Exploration." *Quarterly Journal of Economics* 118(4): 1279–1333.

Autor, David, and Anna Salomons. 2018. "Is Automation Labor Share–Displacing? Productivity Growth, Employment, and the Labor Share." *Brooking Papers on Economic Activity*, no. 1, pp. 1–87. Ayres, Robert U., and Steven M. Miller. 1983. Robotics: Applications and Social Implications. Ballinger Publishing Company.

Budd, Edward C. 1960. "Factor Shares, 1850–1910." Chap. 9 in *Trends in the American Economy in the Nineteenth Century*. Princeton University Press.

**Chandler, Alfred D.** 1977. The Visible Hand: The Managerial Revolution in American Business. Harvard University Press.

Chirinko, Robert C., Steven M. Fazzari, and Andrew P. Meyer. 2011. "A New Approach to Estimating Production Function Parameters: The Elusive Capital–Labor Substitution Elasticity." *Journal of Business and Economic Statistics* 29(4): 587–94.

Dauth, Wolfgang, Sebastian Findeisen, Jens Suedekum, and Nicole Woessner. 2018. "Adjusting to Robots: Worker-Level Evidence." Institute Working Paper 13, Opportunity and Inclusive Growth Institute.

**Doms, Mark, Timothy Dunne, and Kenneth R. Troske.** 1997. "Workers, Wages, and Technology." *Quarterly Journal of Economics* 112(1): 253–90.

Elsby, Michael W. L., Bart Hobijn, and Ayşegül Sahin. 2013. "The Decline of the U.S. Labor Share." *Brooking Papers on Economic Activity* no. 2, pp. 1–63.

Feenstra, Robert, and Gordon Hanson. 1999. "The Impact of Outsourcing and High-Technology Capital on Wages: Estimates for the United States, 1979–1990." *Quarterly Journal of Economics* 114(3): 907–40.

Goldin, Claudia, and Lawrence F. Katz. 2008. The Race between Education and Technology. Belknap Press.

**Graetz, Georg, and Guy Michaels.** 2018. "Robots at Work." *Review of Economics and Statistics* 100(5): 753–68.

Groover, Mikell P., Mitchell Weiss, Roger N. Nagel, and Nicholas G. Odrey. 1986. Industrial Robotics: Technology, Programming and Applications. McGraw-Hill Inc.

Grossman, Gene M., and Esteban Rossi-Hansberg. 2008. "Trading Tasks: A Simple Theory of Offshoring." *American Economic Review* 98(5): 1978–97.

Habakkuk, John H. 1962. American and British Technology in the Nineteenth Century: The Search for Labor-Saving Inventions. Cambridge University Press.

Herrendorf, Berthold, Richard Rogerson, and Ákos Valentinyi. 2013. "Two Perspectives on Preferences and Structural Transformation." *American*  Economic Review 103(7): 2752-89.

Hubmer, Joachim. 2018. "The Race Between Preferences and Technology." Unpublished paper, Yale University.

Lin, Jeffrey. 2011. "Technological Adaptation, Cities, and New Work." *Review of Economics and Statistics* 93(2): 554–74.

**Mantoux, Paul.** 1928. The Industrial Revolution in the Eighteenth Century: An Outline of the Beginnings of the Modern Factory System in England. Jonathan Cape, Ltd.

**Michaels, Guy.** 2007. "The Division of Labor, Coordination, and the Demand for Information Processing." CEPR Discussion Paper 6358.

Mokyr, Joel. 1990. The Lever of Riches: Technological Creativity and Economic Progress. Oxford University Press: New York.

Ngai, L. Rachel, and Christopher A. Pissarides. 2007. "Structural Change in a Multisector Model of Growth." *American Economic Review* 97(1): 429–43. **Oberfield, Ezra, and Devesh Raval.** 2014. "Micro Data and Macro Technology." NBER Working Paper 20452

**Olmstead, Alan, and Paul Rhode.** 2001. "Reshaping the Landscape: The Impact and Diffusion of the Tractor in American Agriculture, 1910–1960." *Journal of Economic History* 61(3): 663–98.

**Rasmussen, Wayne D.** 1982. "The Mechanization of Agriculture." *Scientific American* 247(3): 76–89.

vom Lehn, Christian. 2018. "Understanding the Decline in the U.S. Labor Share: Evidence from Occupational Tasks." *European Economic Review* 108: 191–220.

Wright, Greg. 2014. "Revisiting the Employment Impact of Offshoring." *European Economic Review* 66: 63–83.

Zeira, Joseph. 1998. "Workers, Machines, and Economic Growth." *Quarterly Journal of Economics* 113(4): 1091–1117.

## 30 Journal of Economic Perspectives