Patent Thickets and the Market for Ideas: Evidence from Settlement of Patent Disputes PRELIMINARY DRAFT

Alberto Galasso¹ University of Toronto Mark Schankerman² London School of Economics and University of Arizona

June 18, 2008

¹Rotman School of Management, University of Toronto, 105 St. George Street, M5S 3E6 Toronto ON, Canada. Email: alberto.galasso@rotman.utoronto.ca.

²Department of Economics, London School of Economics, Houghton Street, London WC2A 2AE, United Kingdom. Email: m.schankerman@lse.ac.uk.

Abstract

We study how fragmentation of patent rights ('patent thickets') and the formation of the Court of Appeal for the Federal Circuit (CAFC) affected the duration of patent disputes, and thus the speed of technology diffusion through licensing. We develop a model of patent litigation which predicts that settlement agreements are reached more quickly in the presence of fragmented patent rights and the 'pro-patent bias' associated with CAFC. We test these and other predictions using an extended version of the dataset originally compiled by Lanjouw and Schankerman. We find that patent disputes in U.S. district courts are settled more quickly when infringers require access to fragmented external rights and that the creation of CAFC significantly reduced settlement delay. Finally we analyze the implications for how fragmentation affects total settlement delay, taking into account both reduction in duration per dispute and the increase in the number of required patent negotiations associated with patent thickets.

1 Introduction

The licensing and sale of patents – the 'market for ideas' – are important to innovation. Recent studies have shown that transactions in patent rights contribute to the diffusion of innovation, and strongly affect the incentives for firms to undertake innovation in the first place (Arora, Fosfuri and Gambardella, 2001; Gambardella, Giuri and Luzzi, 2007; Serrano, 2008). Firms increasingly recognize and exploit the commercial potential of their patent portfolios through licensing (Rivette and Kline, 2000). To cite one high profile example, it is reported that IBM earns 958 million from its portfolio. But the market for ideas is not just important for large firms. Indeed, for small firms patents are often their most important asset, and the ability to license or sell it effectively is critical to preserving their innovation incentives and access to venture capital finance (Mann and Sagel, 2007). Moreover, transactions in patent rights are important to the development of efficient market structures in high technology sectors. In biotechnology and other high technology areas, transactions in patent rights strongly shape the division of labor, and nature of competition, between small firms who specialize in radical innovation and larger firms whose comparative advantage is in the development, production and marketing of these innovations (Gans and Stern, 2002; Gans, Hsu and Stern, 2003).

One of the difficulties in studying transactions in patent rights is the lack of large scale data sets. As a result, existing studies are typically based on survey information. The only exception of which we are aware is Serrano (2008), who exploits patent office information on changes in the registered ownership of patents.

In this paper we study the 'market for ideas' through a new lens – the settlement of patent infringement disputes. It is common for patents to be licensed as part of settlement agreements that arise from patent disputes (Anand and Khanna, 2000). An effective market for ideas requires that such disputes are settled as quickly as possible. Delay and uncertainty in the settlement and licensing process mean slower diffusion of patented technology. Moreover, longer delays would typically be associated with higher transaction costs for the negotiating parties. We use comprehensive data on the timing of settlements in patent disputes filed in U.S. courts to study this issue. As a window on the market for ideas, studying the duration of patent disputes has both advantages and limitations. First, the speed with which disputes are

resolved is itself important for innovation, and an indication of how well the market for ideas works. The second advantage is that we have much more extensive data on patent settlements than on licensing. In particular, this paper exploits information on essentially all patent cases filed in U.S. courts over the period 1978-2000. The main limitation of our empirical strategy is that we do not observe the terms of patent settlements, and thus do not know whether licensing actually occurred as part of the agreement (or court order).

Licensing negotiations are shaped by characteristics of the patent, the disputants, and the legal environment. Two key aspects of the patent environment, which have attracted attention by economists, legal scholars and policy-makers, are the fragmentation of patent rights (often referred to as 'patent thickets') and the establishment of the centralized appellate court for patents (CAFC) in 1982. Various scholars have claimed that the interplay of fragmentation and the perceived pro-patent regime under CAFC has increased the complexity of the bargaining framework and created impediments for innovation (Heller and Eisenberg, 1998; Eisenberg, 2001; Jaffe and Lerner, 2004). The argument is that greater ownership fragmentation generates higher transaction costs, longer bargaining delays and higher risk of bargaining failures. Despite the appeal of this argument, the evidence is not particularly supportive. Surveys from the biomedical industry indicate relatively few cases of substantial bargaining delays or failures in connection with licensing of research tools and material transfer agreements (Walsh, Arora and Cohen, 2004; Walsh, Cho and Cohen, 2005).

Recently, Lichtman (2006) challenged the anti-comons view, arguing that the proliferation of overlapping patent rights may facilitate negotiations and speed up technology diffusion. The idea is that when an innovator needs to secure the use of a variety of patented inputs which are owned by distinct patentees, the value at stake in each negotiation is lower so each of the potential licensors has a smaller incentive to litigate. If this happens, ownership fragmentation can have the effect of speeding up settlement of patent disputes, and promoting rather than retarding technology diffusion and the market for ideas. But even if fragmentation might have the effect of reducing the settlement delay per dispute, it still might be the sheer numbers of patents (required negotiations) associated with patent thickets could cause total settlement delay to rise.

In this paper we investigate how the fragmentation of patent rights and the introduction

in 1982 of the Court of Appeal for the Federal Circuit (CAFC) affected the length of (costly) patent infringement disputes. We develop a model that focuses on how pro-patent, appellate court 'bias' and patent holders 'upstream' fragmentation affects 'downstream' bargaining behavior in the shadow of patent litigation. Our model extends the settlement negotiation game of Bebchuck (1984) and Spier (1992) by considering features of patent ownership fragmentation similar to those described in Lerner and Tirole (2004). The model shows that settlement agreements will be reached more quickly when the patent rights needed by the infringer are more fragmented (ownership is more dispersed) and in the more 'certain' enforcement regime associated with CAFC.

We test the main predictions of the model using an extended version of the dataset originally compiled by Lanjouw and Schankerman (2001, 2004). This dataset combines information about the timing of patent case settlements from U.S. district courts with detailed data on the litigated patents from the U.S. Patent and Trademark Office. We find strong support: controlling for other characteristics, patent disputes litigated in the U.S. district courts are settled more quickly when infringers require access to fragmented external rights. We also find that the creation of the CAFC substantially reduced settlement delays and, in addition, reduced the impact of fragmentation on settlement delay (i.e. fragmentation matters less after CAFC). We use the parameter estimates results to study whether fragmentation of patent rights reduced the total settlement delay, and find that this may have occurred in some technology fields but not in others. These findings have important implications for an assessment of the impact of 'patent thickets' on the functioning of the market for ideas and the speed of technology diffusion.

The paper is organized as follows. Section 2 presents the model and the predictions that we empirically test. Section 3 describes the data and variables used in the empirical work. In Section 4 we present and discuss the econometric results, with particular focus on how fragmentation of patent rights and CAFC affects the settlement delay per dispute. In Section 5 we use the parameter estimates to explore how the observed changes in fragmentation affect the total settlement delay taking into account both the duration per dispute and the number of disputes. Brief concluding remarks follow.

2 Model

In this section we develop a model to analyze how intellectual property fragmentation affects settlement bargaining behavior during patent litigation. The model extends the pre-trial negotiation games of Bebchuck (1984) and Spier (1992) by introducing dispersion of intellectual property ownership, building on the study of patent pools by Lerner and Tirole (2004). To simplify the exposition, we focus on a simple two period model. In the Appendix we extend the model to longer time horizons and more general payoff functions.

2.1 Intellectual Property

Consider a technology that builds on a set of features of existing, patented technologies held by other firms. As in Lerner and Tirole (2004), we assume that these features are covered by n patents symmetrical in importance and each owned by a different patentee. We refer to these as the 'constituent patents'. We assume that a licensee obtains a revenue of V if he uses all n constituent patents. Using only m < n patents, he obtains a revenue equal to $\frac{m}{n}\theta V$. We interpret the parameter $\theta \in [0, n/m]$ as a measure of the complementarity among the n constituent patents. If these patents are perfect complements, $\theta = 0$; if they are perfect substitutes, $\theta = n/m$. The case $\theta = 1$ captures the setting in which the value of the technology is equally split among the n constituent patents. We interpret the number of required patents, n, as a measure of the degree of fragmentation of patent rights.

As we show shortly, the case in which a potential user already has access to n-1 patents will play a crucial role in our analysis. When m = n-1, the value at stake in the n^{th} negotiation is the difference between the value earned using all n patents and the value obtained using only n-1 of them. We call this this difference the 'negotiation value' and define it as

$$z(n,\theta,V) \equiv V - V \frac{(n-1)}{n} \theta. \tag{1}$$

Equation (1) allows us to study how the value at stake is affected by both the level of complementarity among patents and the degree of ownership fragmentation.¹ Specifically, an increase in the degree of complementarity (lower θ), for constant n, increases the negotiation

¹We can also do comparative statics on how the total value of the technology, V, affects the negotiation value. We do not focus on this aspect because we do not have a satisfactory measure of V in the data.

value of the n^{th} patent. An increase in the degree of fragmentation, n, for constant θ , reduces the negotiation value. These effects will play a central role in the predictions of the model.

The expression for the value at stake in equation (1) is similar in spirit to the marginal willingness to pay for a patent used by Lerner and Tirole (2004) in the context of patent pools. For simplicity, and to bring out the economic intuition more sharply, we impose linearity of $z(n, \theta, V)$ in V and θ . In the Appendix of the paper we show that all our results are valid for general functions $z(n, \theta, V)$ as long as they are decreasing in n and θ .

2.2 Litigation Game

We study litigation between a patentee and infringer who are both risk neutral. Following Bebchuck (1984) and Spier (1992), we assume that the infringer has some private information about factual issues that is relevant to predicting the expected outcome of the trial. This assumption can be justified (and microfounded) in different ways. One approach is to assume that the infringer has more knowledge on how the validity of the patent can be challenged because of prior art not found by the patent office. Another possibility is to assume that the infringer knows better what proportion of his product is covered by the claims in the patent. Using this private information, the defendant estimates the likelihood that the patentee will prevail at trial, which we denote by p. We refer to such an infringer as being of type p. The patentee does not know the infringer's type, but knows that p is uniformly distributed over the interval [0, 1].²

The settlement bargaining game proceeds as follows. At time t = 0, the plaintiff makes a take-it-or-leave it settlement offer to the infringer (i.e., the license payment the infringer pays to the patentee). If he accepts the offer, the game ends. If the offer is rejected, a trial takes place at t = 1. Litigation is costly – if a trial takes place, the patentee and infringer incur costs of L_p and L_i , respectively.³ If the infringer is found liable, the court awards the patentee damages equal to $z(n, \theta, V)$. This represents the amount the defendant would earn

² It is easy to show that the results in this Section hold for any distribution F(p) that has an increasing hazard rate.

³It is easy to show that the results in this Section also hold under the following extensions: 1) allowing parties to incur settlement costs in period zero, and 2) allowing the patentee and/or infringer's litigation costs to increase with the negotiation value (potential damages) – $L_p(z)$ and $L_i(z)$ – provided that the elasticity of total litigation costs with respect z is less than one.

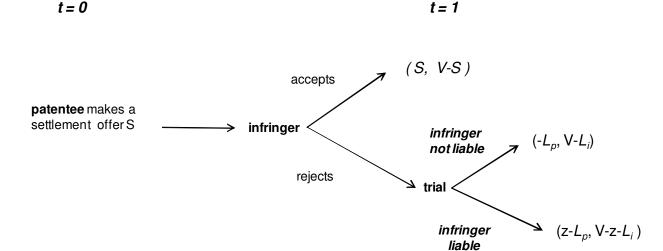


Figure 1: Settlement Bargaining Game

from successful infringement of this patent, given that he had secured licenses to use the other n-1 constituent patents. This assumption is consistent with the *Unjust Enrichment* doctrine, as described by Schankerman and Schotchmer (2001) and Epstein and Markus (2003). Under this doctrine, the patent owner is entitled to recover the profits realized by the infringer, on the theory that the infringer should not profit from his wrongdoing.⁴ Figure 1 summarizes the timing of the game.

2.3 The Impact of Fragmentation

Applying backward induction, we first compute the settlement offer that the patentee makes at t=0. The settlement (license fee) must be no larger than the sum of his expected damages and legal costs. Thus, a defendant of type p will accept a settlement S only if $S \leq pz(n, \theta, V) + L_i$, i.e. $p \geq (S - L_i)/z(n, \theta, V)$. Knowing this, the patentee's optimization problem is to maximize his expected profit by choosing a cutoff type, p^* , such that infringers above this cutoff accept

⁴ Lost Royalty is the alternative liability rule used in the U.S. Schankerman and Scotchmer (2001) point out that the lost royalty doctrine involves a "circularity" between damages and licensing fee. From a technical point of view, this circularity generates a large number of equilibria. If we compute the average level of damages across the set of possible equilibria, one can show that average damages increase linearly in θ and decrease in n. In this sense, our framework is consistent with the lost royalty doctrine as well.

the offer and those below reject it. Formally,

$$\max_{p} \pi = \int_{p}^{1} [pz(n, \theta, V) + L_{i}] dy + \int_{0}^{p} [yz(n, \theta, V) - L_{p}] dy$$

subject to the constraint $p \in [0,1]$. The first integral is the expected settlement value, and the second is expected damages net of the patentee's litigation cost. Defining $L \equiv L_i + L_p$, the unconstrained first order condition yields the optimal cutoff type⁵

$$p^* = 1 - \frac{L}{z(n, \theta, V)}.$$

All types with $p < p^*$ reject the settlement. Thus, with a uniform distribution over types, the expected length of a dispute is

$$E(t^*) = p^* = 1 - \frac{L}{z(n, \theta, V)}.$$
 (2)

This allows us to summarize the relationship between fragmentation, complementarity and the expected settlement time in the following proposition:

Proposition 1 The expected settlement time, $E(t^*)$, is non-increasing in n and θ .

P roof. Using equations (1) and (2), it follows immediately that $\partial E(t^*)/\partial n \leq 0$ and $\partial E(t^*)/\partial \theta \leq 0$.

This proposition describes two properties of the expected settlement time in equilibrium. First, fragmentation (large n) tends to reduce bargaining delay in each dispute. The intuition is that, provided the n patents are not perfect complements ($\theta \neq 0$), fragmentation reduces the negotiation value and hence the patentee's marginal benefit of screening, making early agreement more likely. Second, stronger complementarity among the required patents increases the expected settlement time per dispute. When patents are highly complementary, the surplus that the patentee expects to extract by litigating and holding-up the alleged infringer is larger. This increases expected damages, making early agreement less attractive. Therefore, for a

⁵Because of the uniform distribution of p, the expected win rate is $p^*/2$ that for high litigation costs can be arbitrarily close to zero. In a more general model, the win rate will depend on z, L and the distribution of p and will be equal to the average probability among defendant types lower than p^* . In principle it possible to generate parameter values that match any empirical win rate.

given θ , an increase in n tends to reduce delay; similarly, for a given n, an increase in θ tends to reduce the expected delay.

To summarize, Proposition 1 delivers two testable predictions about the relationship between the settlement delay per dispute and the degree of fragmentation and complementarity:

H1: Settlement negotiations will be shorter when the infringer requires access to more fragmented patent rights.

H2: Settlement negotiations will be longer for patents that have fewer substitutes (i.e., greater complementarity).

2.4 The Impact of CAFC

The Court of Appeal for the Federal Circuit (CAFC) was established in 1982 to unify patent doctrine and ensure greater uniformity of patent enforcement. A variety of observers have pointed out that the establishment of CAFC generated a distinct 'pro-patent' shift (Lerner, 1995; Hall and Ziedonis, 2001; Jaffe and Lerner, 2004; Arora, Ceccagnoli and Cohen, 2007). This took the form of tougher evidentiary standards required to invalidate patents (Lerner, 1995; Henry and Turner, 2006), and increased likelihood of large damage awards under CAFC (Merges, 1997).

Our model and empirical analysis study the impact of CAFC's pro-patent shift on district court decisions. It is well established that the introduction of CAFC created a shift toward more favorable treatment of patent rights. The centralized appellate court has been substantially more likely to uphold lower court findings of patent validity than invalidity (Allison and Lemley, 1998). This marked a sharp change from the pre-CAFC regime, where appellate courts more commonly reversed lower court decisions of patent invalidity (Koenig, 1980). We would expect this shift at the appellate court level to affect lower court decisions as well, since there is a reputational cost to lower court judges if they are reversed on appeal (Songer and Sheenan, 1990; Songer, Segal and Cameron, 1994; Klein and Hume, 2003). In this section we examine how this pro-patent shift altered the bargaining framework for disputes litigated after 1982. There are various ways we can introduce pro-patent bias in our set-up. For ease of exposition, in this section we present an extremely simple specification. In the Appendix we show that our results are robust to more complex specifications.

We assume that there are two types of district courts. A proportion of them (α) are 'biased' in the sense that they always award full damages, $z(n, \theta, V)$, to the patentee independently of infringer's type p. The remaining fraction $(1 - \alpha)$ are 'unbiased' in the sense that they correctly assess the whether the infringement took place, i.e., the probability p. We also assume that the parties to the dispute know which type of district court is adjudicating their dispute.

In this simple setting, it is straightforward to compute the expected settlement delay (averaged across courts). If the court is not biased, the bargaining game is identical to the one studied in the previous section and the expected settlement time is $E(t^*)$. If the court is biased, there is no asymmetric information and the two parties settle immediately. Thus the expected settlement time, averaged across courts, is

$$E(t^B) = (1 - \alpha)E(t^*). \tag{3}$$

Proposition 2 The expected settlement time in the presence of court bias, $E(t^B)$, is decreasing in α . In addition $\frac{\partial^2 E(t^B)}{\partial n \partial \alpha} \geq 0$.

P roof. It follows immediately from (3) and the fact that $\partial E(t^*)/\partial n \leq 0$.

The fact that $E(t^B)$ is decreasing in α suggests that the pro-patent bias associated with the introduction of CAFC facilitated early settlement agreements. The intuition is that propatent bias reduces the uncertainty about damage awards and thus diminishes the impact of asymmetric information on the bargaining process. It is interesting to note that it is not the direction of bias that affects settlement delay in our model, but the reduced uncertainty that bias entails. Any bias would reduce settlement delay as long as it reduces the variance of the distribution of damages.⁶ This result is essentially the same as Proposition 5 in Bebchuck (1984). What the direction of the bias (pro-patent in our model) does is to affect the terms of the settlement agreement, increasing the patentee's expected payoff.⁷ In the context of cumulative innovation, the settlement terms are important because they determine the structure of

⁶Consider the case of 'anti-patent bias' where a fraction α of courts always award zero damages, independently of infringer type. Again there is no asymmetric information for biased courts, so parties settle immediately, and average settlement time is again $E(t^B) = (1 - \alpha)E(t^*)$.

⁷Define $\pi(p^*) \equiv (1-p^*) (p^*z+L_i) + \frac{(p^*)^2}{2} z - p^*L_p$. It is straightforward to show that the patentee's equilibrium payoff is $(1-\alpha)\pi(p^*) + \alpha z$ when there is pro-patent bias, and $(1-\alpha)\pi(p^*)$ with anti-patent bias.

innovation incentives for initial and follow-on invention, as Green and Scotchmer (1995) and Scotchmer (1996) have shown. In this paper we do not take a normative position on court bias (either pro- or anti-patent). We study only how such bias affects bargaining delay and thus technology diffusion.

The second part of the Proposition says that when there is less uncertainty about the outcome of the trial (level of damages), the impact of the negotiation value (fragmentation reduces this value) on the likelihood of reaching a settlement agreement is reduced. To highlight intuition, consider the extreme case in which courts always award the patentee maximum damages. In this case, all disputes will be settled immediately, independently of the level of fragmentation.

Proposition 2 provides two additional testable predictions about settlement delay:

H3: Settlement negotiations will be shorter for cases filed after the introduction of CAFC;

H4: The impact of fragmented external rights will be lower after the introduction of CAFC.

3 Description of Data

The empirical work is based on two data sets: patent litigation data from the U.S. federal district courts, and the NBER patent dataset. The patent litigation dataset was compiled by Lanjouw and Schankerman (2001a, 2001b, 2004). This dataset matches litigated patents identified from the Lit-Alert database with information on the progress or resolution of suits from the court database organized by the Federal Judicial Centre (FJC). The dataset contains 9,219 patent infringement cases filed during the period 1975-2000 and terminated before 2001. For each of these case filings, the dataset reports detailed information on the main patent litigated (although there may be other patents listed), the patentee, the infringer and the court dealing with the case. Following Lanjouw and Schankerman, we focus on the main patent in dispute (when multiple patents are listed).

We extended the Lanjouw and Schankerman dataset by collecting information on the identity of the infringers. We manually matched infringer names listed in the court data with assignee names in the NBER patent dataset. We were able to match the infringer to a patent assignee for 5,131 infringement cases. In most cases where matching was not possible, the names of the infringers suggest they were individuals or small firms. This matching procedure allows us to identify the patents owned by the infringing parties, and thus to construct the size of their patent portfolios and other information at the time of litigation. In this respect, our data is more comprehensive than those used in earlier studies, where information on infringers was not present (Lanjouw and Schankerman, 2001a, 2001b, and 2004; Graham and Haroff, 2007; Simcoe et al., 2008) or was limited to specific industries (e.g. semiconductors in Hall and Ziedonis, 2007; drugs and computers in Somaya, 2003).

The main variables used in the empirical analysis are described below. Summary statistics are shown in Table 1.

Dispute Duration: This is the endogenous variable in the analysis. It is defined as the number of months elapsed between the original case filing date and the case termination date, as reported in the district court data. This variable indicates the time period required to reach the settlement agreement or, in its absence, the court judgment. On average, it takes 18 months and 18 days to settle a patent litigation case. However, the distribution of length is sharply skewed (Figure 1): 25 percent of cases settle within 5 months, but 25 percent last more than 24 months.

We use the following control variables to capture the main ingredients of our bargaining model.

Fragmentation1: Let $p_{\tau T}$ denote a patent in technology class τ which is litigated at time T, and let i denote the infringer. We identify the set of the infringer's patents in class τ with application year within five years in either direction of the suit, say $\{p_{i\tau t}\}_{T-5 \le t \le T+5}$. We then identify the share of citations of these patents in each of the 417 classes defined by the USPTO, and compute the fraction of citations to patents belonging to class n, w_{inT} . For each class we compute the share of top four patentees in the same 10-year window, $C4_{nT}$. Using this information we construct the following fragmentation measure:

$$Fragmentation 1_{i\tau T} = 1 - \sum_{n} w_{inT} C 4_{nT}. \tag{4}$$

For 25 percent of the infringers in the sample, we do not observe any patent in the

technology class of the litigated patent with application year in a ten year window around the suit (this is because they are very small, not missing information). For these infringers, following Lanjouw and Schankerman (2004), we calculate a concentration index using the citations of the *litigated* patent as weights for the fragmentation measure. A dummy variable, **Missing**, is set equal to one for observations for which this correction was performed.

As a robustness check we construct an alternative measure:

Fragmentation2: As in the previous measure, we construct the set $\{p_{i\tau t}\}_{T-5 \le t \le T+5}$. We then identify the citations of these patents that refer to other (distinct) assignees. Let C_{ji} denote the number of these citations that refers to assignee j. Following Ziedonis (2004), we construct the following fragmentation measure:

$$Fragmentation 2_{i\tau T} = \left[1 - \sum_{j \neq i} \left(\frac{C_{ji}}{C_i}\right)^2\right] \frac{C_i}{C_i - 1}$$
 (5)

where C_i indicates the total number of non-self, backward citations.⁸

Both fragmentation measures attempt to capture the degree of concentration of patent rights. The idea is that when a firm's patents are related to technology areas with few patentees, that firm is more likely to be involved in a smaller number of negotiations and disputes (Ziedonis, 2004; Noel and Schankerman, 2006). The two measures differ in the way they identify the technology areas in which the firms obtain their patented inputs. Fragmentation1 uses the infringer's backward citations to identify these technology classes. Fragmentation2 uses the patentees actually cited as a proxy for the number of required negotiations.^{9,10}

Our data contains a substantial minority of infringers with very small patent portfolios (e.g., 50 percent have fewer than four patents in the technology area in a ten year window). For these cases we considered it more sensible to infer the degree of fragmentation from the

⁸As recommended by Hall (2002), we use the term $C_i/(C_i-1)$ to remove the downward bias of the Herfindahl index.

⁹To see the difference, consider the case in which all backward citations of a firm go to a single patentee that operates in a technology area in which ownership is very fragmented. In this case *Fragmentation1* measure will indicate the infringer as operating in a very fragmented area, whereas *Fragmentation2* will show that the infringer deals with only one patentee

¹⁰We also constructed a third measure of fragmentation using the distribution of the infringer's patents across classes, rather than the infringer's patent citations, to identify the technology areas in which a firm will obtain its inputs. Interestingly, this measure is highly correlated with the Fragmentation1 index, indicating that firms tend to cite patentees in the same technology areas in which they operate.

entities operating in their technology area rather than from the entities cited. For this reason, we use Fragmentation1 as primary measure of ownership dispersion, and Fragmentation2 as a robustness check on the results.

Complementarity: Let $p_{\tau t}$ denote a litigated patent with application year t and belonging to the technology class τ (we use the 36 two digits categories as defined in Hall, Jaffe and Trajtenberg, 2001). Our complementarity measure is the ratio between the non-self citations that $p_{\tau t}$ has received up to the year 2000 from patents in technology class τ and the non-self citations received by all patents in τ that have application dates in a 10 year window from the application of the litigated patent. Formally, let $C_{p_{\tau t}}^{\tau}$ denote the number of non-self citations received by $p_{\tau t}$ from other patents belonging to τ . Our measure is:

Complementarity_{\tau t} = 1000 *
$$\frac{C_{p_{\tau t}}^{\tau}}{\sum_{\substack{b \in \tau \\ t-5 < T < t+5}} C_{b_{\tau T}}^{\tau}}$$
. (6)

Because the citations received by the litigated patent typically account for a very small fraction of all those received by a ten-year window of patents in the entire technology class, we multiply it by 1000. With this normalization, the measure has a simple interpretation: Complementarity= α means that the citations received by the litigated patent account, on average, for α percent of the citations received by patents in a one-year window in the technology field.

The number of citations received by a patent has been widely used as a indicator of 'importance' of a patent.¹¹ Our complementarity measure reflects the importance of the litigated patent relative to other patents in the same technology field. This indirect measure is based on the idea that the greater is this index of relative importance, the more difficult is for the infringer to find a substitute patented input in that technology field. Thus a higher value of the measure is associated with a lower value of the parameter θ in the model.

Patent value: We use the number of total (self and non-self) citations received by the litigated patent from patents in all technology fields (up to the year 2000) as a measure of the value of the litigated patent. This measure is distinct from the complementarity index, which measures the relative importance of the patent in its own technology field. The sample correlation between our measures of patent value and complementarity is 0.16.

13

¹¹For discussion and references, see Hall, Jaffe and Trajtenberg (2002).

Duplicate cases: In the data we observe distinct patent suits that involve the same patentee, the same infringer and the same patent and which are recorded in the same year. Sometimes these cases have been re-entered with the same docket number, sometimes with a different one. Part of this re-entry appears to be associated with a change in the litigation venue. We generated a dummy variable to control for these "duplicate" cases.

Technology field dummies: Following Lanjouw and Schankerman (2004), we control for the technology field of the litigated patents. We use eight broad technology areas (percent of sample): Pharmaceuticals (3.8%), Other Health (8.8%), Chemicals (14.4%), Electronics excluding computers (21.3%), Mechanical (30.9%), Computers (1.0%), Biotechnology (0.7%), and Miscellaneous (19.1%).

Circuit and district court dummies: We use a complete set of dummy variables to control for the circuit and the district of the court in which the patent is litigated. There are 89 district courts in the 50 states and all of them are represented in our sample.

CAFC: We construct a dummy variable for patent suits filed after the creation of the specialized patent appellate court, which was introduced in 1982. The dummy takes value of one for cases filed from 1982 onwards. We experimented with alternative timings (to reflect lags in the effects of CAFC) but the empirical results were very similar.

Table 2 presents summary statistics related to the key predictions of the bargaining model. The top panel shows that the dispute duration is negatively related to fragmentation. For the entire sample period, the mean dispute duration for patents with fragmentation index above the median is about 10 percent lower than for those below the median. The difference is larger for cases filed before the formation of CAFC, consistent with the prediction that fragmentation is less important when there is less uncertainty over outcomes. The lower panel of the table shows that dispute duration is positively related to complementarity. For the whole sample period, the mean dispute duration for patents with complementarity index above the median is about 40 percent longer than for those below the median.¹² This table also shows that there is a sharp drop in the mean dispute duration for cases filed in district courts after

14

¹²We also find that dispute duration is longer for more valuable patents (not shown in the table). The mean duration for cases in the fourth quartile of the distribution of patent citations is about 30 percent longer than for those in the first quartile.

the formation of CAFC.¹³

These simple comparisons are confirmed by the sample distributions of dispute durations (survival curves) in Figure 2. The distribution for patents with below-median fragmentation stochastically dominates the one for above-median fragmentation, and the reverse holds for complementarity. In addition, the distribution of dispute duration for cases filed before CAFC stochastically dominates the one for cases after CAFC.

In the next section we examine whether these conclusions are confirmed by formal econometric analysis.

4 Empirical Specification and Results

4.1 Econometric Specification

To study the data on the duration of disputes, we adopt a proportional hazard model with an exponential (constant hazard rate) specification:

$$\ln h_{ict} = \alpha_0 + \alpha_1 Fragmentation_{it} + \alpha_2 Complementarity_{it} +$$

$$\alpha_3 CAFC_t + \alpha_4 CAFC_t * Fragmentation_{it} + \alpha_5 X_{it} + \omega_c + \eta_t + \varepsilon_{ict}$$
(7)

where h denotes the (age-constant) hazard rate, i, c and t are the infringing patent being sued, the district court hearing the case, and the year the suit is filed, respectively, X is a vector of control variables for other factors that affect bargaining delay (including patent value), ω_c represents a full set of court dummy variables, η_t is a partial set of year dummies (explained below), and ε_{ict} is a mean zero random error. For the baseline results, we assume that ε_{ict} is independent over i, c and t. However, we also discuss how standard errors change when we allow for clustering across patents and patent owners.¹⁴ A negative coefficient on a regressor in the

¹³Interestingly, the reduction in dispute duration is associated with a *reduction* in the fraction of cases reaching final adjudication at trial. Prior to the introduction of CAFC, 13.9 percent of patent suits reached final adjudication, as compared to only 5.5 percent afterwards. Moreover, the annual number of patent suits increased dramatically as well – from 184.6 during 1978-82 to 548.6 in the period 1983-94. These facts suggest that the observed reduction in dispute duration is due to earlier settlements and not to an increase in the number of quick court decisions.

¹⁴Such correlation can arise from two sources. First, there are instances in the data of multiple cases involving the same patent, so any unobserved heterogeneity at the patent level would induce correlation. Second, there are instances of the same plaintiff (patentee) involved in multiple suits over different patents, so unobserved heterogeneity at the patentee level can also induce correlation across patents (e.g. some firms are more aggressive

hazard rate model means that the variable makes it less likely that negotiations end, which corresponds to a longer expected settlement delay. The model implies the following predictions in this specification: fragmentation reduces bargaining delay ($\alpha_1 > 0$), complementarity increases delay ($\alpha_2 < 0$), CAFC reduces delay ($\alpha_3 > 0$) and also reduces the impact of fragmentation on delay in absolute value ($\alpha_4 < 0$). The exponential specification imposes a constant (baseline) hazard rate, but the results are nearly identical for the more flexible Weibull specification which allows for an age-dependent hazard rate (Kiefer, 1988).¹⁵

The baseline specification embodies two sets of restrictions that should be noted. First, most of the variation over time in settlement delays is captured through the CAFC dummy variable (equal to one for $t \geq 1982$). This is a constrained version of a more general specification which allows for an unrestricted set of year dummies for 1976-2000, say $\{\eta_t\}$, and their interactions with the fragmentation measure, $Fragmentation * \{\eta_t\}$. We began by estimating this unrestricted specification – Figure 3 plots the estimated year effects (normalized to zero in 1975). They show no trend during 1976-81, a sharp drop in 1982, which was when CAFC was established. We do not reject the joint hypothesis that the coefficients on the dummies are zero for 1976-1981 and equal to each other for 1982-1991 (p-value= 0.08). We therefore introduced the additive CAFC dummy and allowed year dummies only for 1992-2000. We then tested, and do not reject, the hypothesis that the coefficients on the interaction terms $Fragmentation*\{\eta_t\}$ are zero for 1976-1981 and equal to each other for 1982-2000 (p-value= 0.08). This provides support for our baseline specification, where year dummies η_t are included only for 1992-2000.

Second, the baseline specification assumes that the coefficients on the fragmentation measure and its interaction with the CAFC dummy are the same across technology fields. We tested these restrictions using six broad technology categories and do not reject them (p-value = 0.17).

than others in enforcing their patent rights). Thus we also compute robust standard errors with clustering at the patent, or patentee (plaintiff), level.

¹⁵The Weibull is a two parameter distribution with (baseline) hazard function $h(t) = \lambda \gamma t^{\gamma}$. The exponential arises when $\gamma = 1$. In the baseline econometric specification, the point estimate of γ is 1.28 (s.e. = 0.013), so we formally reject the exponential restriction in favor of the Weibull with an increasing hazard rate.

¹⁶These free dummies are needed because there is a distinct decline in average settlement delay after 1997), which is partly due to truncation in the data (we only observe cases that have been settled by 2000). We decisively reject the hypothesis that these free dummies are jointly zero.

Before turning to results, two additional points should be noted. First, the key determinants of bargaining delay in our model – fragmentation and complementarity – are difficult to measure, and the constructs we use are likely to contain random measurement error. The associated attenuation bias will cause us to underestimate the impact of fragmentation and complementarity on expected settlement duration, so our estimates are conservative in this sense.

The final point involves sample selection. We observe disputes if a suit is filed but not if they are settled before that stage. Since negotiations occur in the shadow of litigation, the pro-patent bias of CAFC should have facilitated greater pre-suit settlement of the 'easier' cases. This selection implies that the cases we observe after the introduction of CAFC will tend to be those with longer dispute duration. On this account our estimates will underestimate the true (negative) impact of CAFC on settlement delay.

4.2 Empirical Results

Table 3 reports the baseline parameter estimates for the hazard model, together with the implied marginal effects of each control variable on the expected dispute duration.¹⁷ In column 1 we include only the three key variables – Fragmentation, Complementarity and CAFC – and the year dummies for 1992-2000. The results are consistent with the predictions of the model. First, the estimated coefficient on fragmentation (α_1) is positive and significant, confirming hypothesis H2: when infringers require access to more fragmented patent rights, disputes are settled faster (higher hazard rate). A one standard deviation increase in the fragmentation index reduces dispute duration by 22 days. Second, stronger complementarity among patents increases the duration of disputes (reduces hazard rate), supporting hypothesis H1. The point estimate of α_2 is positive and significant, and implies that a one standard deviation increase in the complementarity index increases duration by 23 days. Third, the duration of disputes was sharply reduced by the establishment of the specialized appellate court, CAFC. The negative and significant point estimate of α_3 implies that CAFC reduced the average settlement delay by

¹⁷For all these regressions we present heteroskedaticity-robust standard errors. We also allowed for clustering at the patent level (for cases of multiple suits on the same patent) and at the patentee level. The clustered standard errors are very similar, and statistical significance is unaffected.

6 months. This finding supports the hypothesis that the pro-patent bias associated with CAFC reduced the uncertainty over litigation outcomes and damages, thereby facilitating settlement. At the same time, these basic variables account for a relatively small part (about four percent) of the observed variation in settlement times.

In columns (2)-(5) we incrementally add control variables. Column 2 includes technology field and district court fixed effects. In this specification the estimated impact of fragmentation is 30 percent larger than without fixed effects. There is almost no change in the estimates for complementarity and CAFC. Not surprisingly, the court fixed effects are highly significant (we reject the null that they are zero, p-value < 0.01). This is consistent with studies by legal scholars which show that there is substantial variation in the degree to which federal district courts seem to favor patent holders (Moore, 2001).¹⁸

Column (3) adds a control for patent value (citations count) and dummy variables to account for cases where there are duplicate disputes and for (small) infringers for whom we were unable to compute the fragmentation index. The estimated coefficients on Fragmentation, Complementarity and CAFC are robust to the inclusion of these additional controls. As expected, we find that negotiations over more valuable patents take longer to settle. A one standard deviation increase in the citations count extends dispute duration by 0.78 months. However, as we show in the next Section, this estimate corresponds to patents of an 'average' age. Taken together with the finding by Lanjouw and Schankerman (2001, 2004) that more valuable patents are much more likely to be involved in litigation in the first place, one can say that patent enforcement and licensing are most problematic precisely for the patents that matter most. Moreover, our finding that both patent value and complementarity independently affect dispute duration suggests that our measure of complementarity is not just a proxy for value. Finally, the estimated coefficients on the dummy variables for duplicate and missing cases (involving very small infringers) are statistically significant. Duplicate cases take much

¹⁸Given this variation, there is the possibility that the disputants may 'venue-shop' for courts sympathetic to their position, to the extent this is allowed by law. If this occurs and both parties are aware of court 'bias', this should facilitate earlier settlement (see Section 2.4). However, there is no reason to believe that venue shopping should be correlated with our measures of fragmentation or complementarity, and thus it should not introduce any bias in the estimated coefficients on these variables. If the extent of venue-shopping changed at all after CAFC, we would expect it to have declined since there is less uncertainty about the outcome on appeal. Thus our estimate of the impact of CAFC on dispute duration should be conservative.

longer to settle (13 months), which is not surprising since they are likely to be more complex. Interestingly, the Missing dummy indicates that cases that involve very small infringers (who have no patents in the same technology subclass as the infringed patent) settle faster, by about 1.1 months.

The model predicts that the reduction of uncertainty due to the 'pro-patent bias' of the centralized appellate court should reduce the impact of fragmentation on dispute duration. In column (4) we introduce the interaction between Fragmentation and the CAFC dummy to test this prediction. We treat this as the baseline specification. The estimated coefficient on the interaction term is statistically significant and strongly confirms this prediction. The marginal effect of fragmentation prior to CAFC is -55.4, but after CAFC it drops to -7.2, and we reject that it is equal to zero (p-value = 0.03). Allowing for the interaction increases our estimate of the impact of CAFC on dispute duration. The net effect of CAFC, evaluated at the mean value of fragmentation, is to reduce dispute duration by 7.8 months. This is larger than the estimate for column (3) where we do not allow for the interaction (reduction of 5.3 months). Interestingly, in our baseline regression, we find no strong evidence that settlement delay varies across technology fields (we do not reject at 5-percent that the technology fixed effects are zero, p-value= 0.09).

Finally, column (5) presents the baseline specification using the alternative, Fragmentation2 measure. The qualitative findings are the same, but the impacts of fragmentation and CAFC are smaller. The point estimates imply that a one standard deviation increase in Fragmentation2 reduces dispute duration before CAFC by 1.8 months, as compared to about 3.9 in the baseline specification in column (4). There is no statistically significant impact post-CAFC (p-value = 0.34), whereas in the baseline specification there was a small, but statistically significant, negative impact. Finally, the estimated impact of CAFC, evaluated at the mean fragmentation, is -7 months, very similar to the one in column (4).

4.3 Robustness and Extensions

In this section we examine robustness and extensions to the baseline specification.

First, there is a concern that our results might be driven by serial litigants, either patentees or infringers involved in multiple disputes. In our sample there are 2,931 distinct patentees,

with a mean number of disputes per patentee of 1.53 (median=1, maximum=19). The distribution is highly skewed - the top 1 percent of patentees account for 5.63 percent of disputes. The numbers are almost identical for the distribution of infringers. We take two approaches to address this concern. First, we include dummy variables for serial patentees and infringers (the top 1 percent) and re-estimate the baseline specification (column (1) in Table 4).¹⁹ Second, we simply drop cases involving the serial patentees or infringers (reducing the sample size by 8 percent). In both approaches the estimated parameters are similar to the baseline results. The coefficient on the dummy variables are significant at the 10 percent level and, interestingly, suggest that the disputes take longer to settle (nearly 4 months) when brought by a serial patentee, but are settled more quickly (3.5 months) when a serial infringer is involved. This finding is consistent with the idea that serial patentees are those who aggressively enforce their intellectual property, and serial infringers are those who only engage in licensing negotiations when forced to do so by patent suits.

Second, as we discussed in Section 3, there is a potential truncation problem for cases not terminated before 2000. To address this concern we re-estimate our baseline regression using only cases filed before 1994 (fewer than 4 percent of cases last more than 5 years). This reduces the sample by 24.2 percent. Nonetheless, the results from this restricted sample (column (2), Table 4) are very similar to those for the full sample.

Third, the measure we use for patent value is the total citation count (including self-cites) received by the litigated patent. Unfortunately, for 29 percent off the litigated patents the NBER database does not allow us to distinguish between self-and non-self citations received. As a robustness check, we re-estimate the baseline specification using only non-self citations when available and total cites for the other 29 percent, and introducing an additive dummy for the latter. The parameter estimates are nearly identical to the baseline results (column (3), Table 4).²⁰

¹⁹We also tried including a dummy for cases involving both serial patentee and infringers but the coefficient was not statistically significant (p - value = 0.11).

²⁰As explained in Section 3, for about 25 percent of cases the infringer has no patents in the technology sub-class of the litigated patent (within a 5 year window). For these cases, to construct the fragmentation measure we use the citations of the *litigated patent*. In the baseline estimation, we included a dummy variable (**Missing**) to identify observations with this correction. But probit regressions (not reported) indicate that these observations are not random – they are more likely to involve patents with low value and in areas where ownership

The fourth experiment involves a generalization of the way in which patent value affects dispute duration. We have controlled for the value of the patent using a citations measure. However, the stakes in the negotiation (potential licensing value), and thus the expected dispute duration, should also depend on the age of the patent for two reasons: first, there is age-related depreciation in the private returns from patented innovations (Schankerman and Pakes, 1986; Schankerman, 1998) and, second, there is less time remaining until statutory expiration of the patent. To capture both effects, we write patent value at age a as $V_a = Ve^{-\delta a} \simeq V(1 - \delta a)$. Assuming the true specification of the model involves V_a , if we include both V (citations) and an interaction term V*a in the regression, the coefficient on the interaction term should be negative and the ratio between the coefficients yields an estimate of δ . The results in column (4), Table 4 confirm that the dispute duration is smaller for older patents, controlling for their citations count. Moreover, the point estimates show that, for young patents, the impact of value is about two times larger than when we do not incorporate the age effect (column (4), Table 3). For new patents (a=0), marginal effect of value is 0.056, and a one standard deviation increase in value raises dispute duration by 1.4 months. Moreover, the implied estimate of δ is 0.054, implying the impact of value on dispute duration disappears after about 20 years.

Finally, we examined whether the size of the litigants' patent portfolios affected their ability to settle disputes. Lanjouw and Schankerman (2004) show that firms with larger patent portfolios are much less likely to be involved in patent suits, indicating that portfolios provide bargaining chits and facilitate tacit cooperation in settling disputes without recourse to courts. One might think that a similar mechanism operates for settling disputes after suits are filed. To study this, and to check robustness of our key findings to this extension, we included measures of the patent portfolios (cumulated patents over the preceding 20 years) held by the patentee and infringer, as well as the relative portfolio size. We found no significant impact for these portfolio measures (not reported). However, we do find evidence that symmetry in portfolio sizes matter at the extremes of the size distribution (column (5), Table 4). Disputes are significantly shorter when both litigants have either very large patent portfolios (≥ 1000 patents) or very small portfolios (≤ 5 patents). For large firm pairings, the dispute duration

is not concentrated. As additional robustness check, we restricted the sample to non-missing observations and re-estimate the baseline specification. The results are very similar to those reported in column (3) of Table 3.

is shorter by 4.4 months; for small firm pairings, by 1.3 months. The other parameters in the model are robust to this extension. The finding for large firms is consistent with the interpretation of Lanjouw and Schankerman, while the small firm finding suggests a role for cash constraints in the settlement process. However, we leave for future research a more careful study of this topic.

4.4 Fragmentation and Total Settlement Delay

In Sections 2 and 3 we showed that fragmentation of patent rights reduced the settlement delay per dispute. In this section we study how it affects the total negotiation delay for a technology user litigating with n different patentees. In our set-up patents are symmetrical in importance and each court focuses on one infringement only. In addition, because damages are independently distributed and determined according to the unjust enrichment doctrine, court decisions will not be affected by the outcome of previous litigations or by the expected outcome of future disputes. These assumptions imply that each settlement negotiation will have an expected length equal to $E(t^*)$ and allow us to simplify the exposition avoiding problems of sequential common-agency.²¹

To compute total negotiation time, denoted by T, we need some assumptions on the timing overlap of the different negotiations. If all n negotiations are conducted simultaneously, the expected total bargaining delay would be $E(t^*)$ periods. At the other extreme, the upper bound in total negotiation time is reached when the downstream user negotiates sequentially with each patentee.²² In this case total negotiation time will be $T = nE(t^*)$. We focus on this upper bound, which we interpret as the maximum delay in technology diffusion predicted by our model. We analyze the effect of fragmentation on total negotiation time, which is given by

$$\frac{\partial E(T)}{\partial n} = E(t^*) + \frac{\partial E(t^*)}{\partial n} n \tag{8}$$

²¹A possible way to extend the model is to introduce preliminary injunctions as in Lanjouw and Lerner (2001). This would change the outside options of our bargaining model and potentially impact on the symmetry of the outcomes. Another interesting theoretical extension would consider correlated damages as in Calzolari and Pavan (2006).

²²This is an upper bound because, following Lerner and Tirole (2004), we assumed that each patent is owned by a different patentee. An intermediate setting would be the case in which the n patents are equally split among k patentees. In this case if the alleged infringer approaches sequentially the k patentees but negotiates simultaneously (and independently) for each subset of patents, the expected delay will be equal to $kE(t^*)$.

This equation points to a trade-off that has been overlooked by previous literature on patent thickets. Ownership fragmentation affects total negotiation time through two channels. The first (positive) term of (8) is the *thicket effect*. Fragmentation extends total negotiation time because it increases the number of negotiations in which the infringer has to engage. The second (negative) term of (8) is the *negotiation value effect*. Fragmentation reduces the value at stake in each negotiation and thus the settlement delay per dispute.

These two effects help reconcile the two opposing views on patent thickets in the recent economic and legal literature – the pro-diffusion view of Licthman (2006) and the anti-commons view of Heller and Eiseberg (1998) and Shapiro (2001). Consider the case where θ is arbitrarily close to zero, so the required patents are almost perfect complements. In this setting the reduction in negotiation time per dispute due to fragmentation, $\partial E(t^*)/\partial n$, is close to zero and the thicket effect dominates the value effect. This result is consistent with the 'anti-commons' view: thickets powerfully increase transaction costs and reduce the speed of technology diffusion. Conversely, Licthman's conjecture holds when θ is arbitrarily close to n/(n-1), so patents are almost perfect substitutes. In this case, the negotiation value per dispute, and thus the settlement time $E(t^*)$, are arbitrarily small. Then the value effect dominates the thicket effect, and total delay is reduced.

Formula (8) immediately implies that fragmentation reduces total negotiation time if $|\varepsilon_{tn}| \equiv \left| \frac{\partial E(t^*)}{\partial n} \frac{n}{E(t^*)} \right| > 1$. Unfortunately, we cannot estimate this elasticity with our data because we do not directly observe n. In the empirical work we used an infringer-specific index of fragmentation, which depends on the total number of patents across different technology classes. Thus we need to translate the elasticity condition in terms of the fragmentation index.

To simplify the analysis we consider the case in which the user obtains all his inputs from a representative technology class. In this case the Fragmentation1 index is simply $f(N) = 1 - \frac{k(N)}{N} = 1 - C4$ where k(N) denotes the number of patents held by the top four patentees in the class and N the total number of patents in the class. Let ε_{tf} be the elasticity of per-dispute litigation time respect to f(N) and ε_{kN} denote the elasticity of k(N) with respect to N. Using the fact that total negotiation time is $E(T) = nE(t^*(f(N)))$, after some manipulation, we can show that the condition under which an increase in fragmentation will reduce total negotiation

time, assuming that negotiations are conducted sequentially is:

$$|\varepsilon_{tn}| \equiv |\varepsilon_{tf}| \frac{C4}{1 - C4} (1 - \varepsilon_{kN}) \frac{1}{\varepsilon_{nN}} > 1$$
 (9)

where ε_{nN} is the elasticity of the number of negotiations, n, with respect to N.²³ Condition (9) requires that the (negative) impact of fragmentation on dispute duration is large enough and that ε_{nN} and ε_{kN} are not too large.²⁴

We use our estimates of ε_{tf} for the pre- and post-CAFC sub-periods (-1.7 and -0.4, respectively) and the observed value of C4 to evaluate whether condition (9) holds. Since we do not reject that the fragmentation coefficient is constant across technology areas (see Section 4.2), we use a single value for ε_{tf} . To do the computation, we need to measure the impact of an increase in the number of patents on the portfolios of the top four patentees, ε_{kN} , and on the number of infringer negotiations, ε_{nN} . We compute ε_{kN} as the growth rate of the stock of patents held by the top four patentees divided by the growth rate of the total stock of patents, averaged over the entire sample period for a given technology field. We compute ε_{nN} as the average growth rate of the number of patent suits per assignee divided by the growth rate of the patent stock.²⁵ In doing this, we use the full NBER data set on patenting (not only patents in our litigated sample).

Table 5 summarizes the input and results of the calculations.²⁶ For a regime without CAFC, the condition is satisfied for two technology areas, Other Health and Chemicals. Here the pro-diffusion effect of fragmentation dominates the anti-diffusion effect of the increase in disputes, so total negotiation time declines. In the other technology areas, however, fragmenta-

 $^{^{23}}$ In this derivation we think of n, the number of patent holders with whom a technology user needs to bargain, as a (monotonic) function of the total number of patents, N.

²⁴The condition is valid provided that $\varepsilon_{kN} \leq 1$. If $\varepsilon_{kN} > 1$, an increase in patenting is associated with an increase in the share of the top four patentees, and thus a reduction in our measure of fragmentation. In this case, settlement delay per dispute would rise, so the increase in patenting would necessarily raise total negotiation delay, $T = nE(t^*)$.

²⁵We adjust for the substantial under-reporting of patent suits in the court data, using the estimates provided by Lanjouw and Schankerman (2001b), Appendix 1.

²⁶It should be noted that over the sample period we observe a decline in the C4 measure – hence a rise in fragmentation – in four of the six technology areas: Biotechnology (0.12 to 0.07), Electronics (0.11 to 0.09), Chemicals (0.07 to 0.06), Pharmaceuticals (0.14 to 0.08) and Other Health (from 0.10 to 0.06). In the other two fields – Mechanical and Miscellaneous – fragmentation as we measure it actually declined, so there is no scope for changes in fragmentation to have reduced settlement delay. Thus we do not include these two areas in the table.

tion is associated with a rise in total negotiation time. The key factor that makes the difference is the extent to which the number of disputes per assignee increased as patenting rose (ε_{nN}). By contrast, in a regime with CAFC the anti-diffusion effect of fragmentation dominates in all technology areas, reflecting the fact that CAFC substantially reduced the pro-diffusion effect of fragmentation.

These calculations are no more than suggestive and should not be over-interpreted. Still, they do suggest that the anti-commons view of Heller and Eisenberg (2001) may be overly pessimistic, at least for some technology areas. Moreover, this analysis has focused on the case of sequential negotiations. At the other extreme, when negotiations are conducted simultaneously, total negotiation time is simply $E(t^*(n))$ and it immediately follows that fragmentation reduces total negotiation time because it reduces delay per dispute. Thus the impact of patent thickets depends crucially on the timing of licensing negotiations, and it would be very helpful to have case study evidence on how negotiations are actually structured in different technology fields.

5 Conclusion

This paper investigates how fragmentation of patent rights ('patent thickets') and the formation of the Court of Appeal for the Federal Circuit (CAFC) affected the duration of patent disputes, and thus the speed of technology diffusion through licensing. We develop a model of patent litigation which predicts that settlement agreements are reached more quickly in the presence of fragmented patent rights and the 'pro-patent bias' associated with CAFC. The model helps to reconcile two opposite views of patent thickets in recent economic and legal literature: the pro-diffusion view of Licthman (2006) and the anti-commons view of Heller and Eiseberg (1998) and Shapiro (2001). We test the predictions of the model using an extended version of the dataset originally compiled by Lanjouw and Schankerman.

There are two main empirical findings. First, patent disputes in U.S. district courts are settled more quickly when infringers require access to fragmented external rights, but this effect is much weaker after the introduction of CAFC. Second, the introduction of CAFC is associated with a direct and large reduction on the duration of disputes, which the model attributes to less uncertainty about the outcome if the dispute goes to trial. In addition, our preliminary calculations suggest that fragmentation may have reduced total negotiation delay, and thus

sped up rather than retarded technology diffusion, in some technology areas.

There are several useful directions for further research. The first is to extend the bargaining framework to multiple players to study externalities in the litigation process and the determinants of settlement with multi-lateral bargaining. Second, it would be worthwhile to investigate more fully how firm characteristics, including the size and liquidity position of disputants, affects the duration of disputes. Finally, survey evidence on the actual timing and structure of negotiations between downstream users and upstream patent-holders would be extremely useful in assessing the impact of patent thickets on technology diffusion.

References

- Allison James and Mark Lemley (1998), "Empirical Evidence on the Validity of Litigated Patents," AIPLA Quarterly Journal, 26: 185-275
- [2] Anand Bharat and Tarun Khanna (2002), "The Structure of Licensing Contracts," *Journal of Industrial Economics* 48, 103-135.
- [3] Arora Ashish, Marco Ceccagnoli and Wesley Cohen (2007), "R&D and the Patent Premium", International Journal of Industrial Organization, forthcoming
- [4] Arora Ashish, Andrea Fosfuri and Alfonso Gambardella (2001), Markets for Technology: The Economics of Innovation and Corporate Strategy, The MIT Press, Cambridge MA.
- [5] Calzolari Giacomo and Alessandro Pavan (2005), "On the Optimality of Privacy in Sequential Contracting," Journal of Economic Theory 130: 168-204.
- [6] Bebchuck Lucien (1984), "Litigation and Settlement under Imperfect Information," Rand Journal of Economics 15: 404-415.
- [7] Eisenberg Rebecca.(2001), "Bargaining over the Transfer of Proprietary Research Tools," in R. Dreyfuss, D. Zimmerman and H. First, eds., Expanding the Boundaries of Intellectual Property (New York: Oxford University Press), 223-250.
- [8] Epstein Richard and Alan Markus (2003), "Economic Analysis of Reasonable Royalty: Simplification and Extension of the Georgia-Pacific Factors," Journal of the Patent and Trademark Office Society, 87.
- [9] Fenn Paul and Neil Rickman (1999), "Delay and Settlement in Litigation," Economic Journal, 109: 476-491.
- [10] Gambardella Alfonso, Giuri Paola and Alsessandra Luzzi, 2007, "The Market for Patents in Europe", Research Policy, Vol. 36 (8), pp.1163-1183
- [11] Gans, Joshua and Scott Stern (2000), "Incumbency and R&D Incentives: Licensing the Gale of Creative Destruction" Journal of Economics and Management Science, 9 (4): 485-511.

- [12] Gans, Joshua, David Hsu and Scott Stern (2002), "When Does Start-Up Innovation Spur the Gale of Creative Destruction?" RAND Journal of Economics, 33(4): 571-586.
- [13] Graham Stuart and Dietmar Harhoff (2007), "Can Post-Grant Reviews Improve Patent System Design? A Twin Study of U.S. and European Patents," University of Munich Working Paper.
- [14] Green Jerry and Suzanne Scotchmer (1995), "On the Division of Profit between Sequential Innovators", The Rand Journal of Economics 26, pp. 20-33.
- [15] Grindley Peter and David Teece (1997), "Managing Intellectual Capital: Licensing and Cross-Licensing in Semiconductors and Electronics," California Management Review, 39: 8-41.
- [16] Hall, Brownyn (2002), "A Note on the Bias of Herfindahl-Type Measures Based on Count Data," App. 2 in A. Jaffe and M. Trajtenberg, *Patents, Citations, and Innovations* (Cambridge, MA: MIT Press): 454-9.
- [17] Hall, Bronwyn, Adam Jaffe and Manuel Tratjenberg (2001), "The NBER Patent Citation Data File: Lessons, Insights and Methodological Tools," NBER Working Paper 8498.
- [18] Hall, Bronwyn, Adam Jaffe and Manuel Tratjenberg (2005), "Market Value and Patent Citations", Rand Journal of Economics, 36: 16-38.
- [19] Hall, Bronwyn and Rosemarie Ziedonis (2001), "The Patent Paradox Revisited: an Empirical Study of Patenting in the U.S. Semiconductor Industry 1979-1985," Rand Journal of Economics, 32: 101-128
- [20] Hall, Bronwyn and Rosemarie Zeidonis (2007), "An Empirical Analysis of Patent Litigation in the Semiconductor Industry," University of California at Berkeley working paper.
- [21] Heller Mark and Rebecca Eisenberg (2001), "Can Patents Deter Innovation? The Anticommons in Biomedical Research," *Science*, 280: 698-701.
- [22] Henry Matthew and John Turner, (2006), "The Court of Appeals for the Federal Circuit's Impact on Patent Litigation," *Journal of Legal Studies*, 35: 85–117.

- [23] Jaffe, Adam and Josh Lerner (2004), *Innovation and Its Discontents* (Princeton: Princeton University Press).
- [24] Kiefer Nicholas. (1988), "Economic Duration Data and Hazard Functions," Journal of Economic Literature, 26: 646-679.
- [25] Klein David and Robert Hume (2003), "Fear of Reversal as an Explanation of Lower Court Compliance," Law and Society Review, 37: 579-605.
- [26] Koenig Gloria (1980), Patent Invalidity: A Statistical and Substantive Analysis (New York:C. Boardman Co.)
- [27] Lanjouw Jean and Josh Lerner (2001), "Tilting the Table? The Use of Preliminary Injunctions," Journal of Law and Economics, 44: 573-603.
- [28] Lanjouw Jean and Mark Schankerman (2001a), "Characteristics of Patent Litigation: A Window on Competition," Rand Journal of Economics, 32: 129-151.
- [29] Lanjouw, Jean and Mark Schankerman (2001b), "Enforcing Intellectual Property Rights," STICERD (London School of Economics) Working Paper EI-30
- [30] Lanjouw Jean and Mark Schankerman (2004), "Protecting Intellectual Property Rights: Are Small Firms Handicapped?," *Journal of Law and Economics*, 47: 45-74.
- [31] Lemley Mark and Carl Shapiro (2007), "Patent Hold-up and Royalty Stacking," Texas Law Review, 85: 21-63
- [32] Lerner Josh (1995), "Patenting in the Shadow of Competitors," Journal of Law and Economics, 38: 463-95.
- [33] Lerner Josh and Jean Tirole (2004), "Efficient Patent Pools," American Economic Review, 94: 691-711.
- [34] Lichtman Douglas. (2006), "Patent Holdouts in the Standard-Setting Process," Academic Advisory Council Bulletin 1.3, Progress and Freedom Foundation.

- [35] Mann, Ronald and Thomas Sager (2007), "Patents, Venture Capital and Software Start-Ups," Research Policy, 36(2): 193-208.
- [36] Merges Robert (1997), Patent Law and Policy (Charlottesville, Va.: MICHIE Law Publishers).
- [37] Merges Robert and Richard Nelson (1990), "On the Complex Economics of Patent Scope,"
 Columbia Law Review, 4: 839-916.
- [38] Moore Kimberly (2001), "Forum Shopping in Patent Cases: Does Geographic Choice Affect Innovation?," North Carolina Law Review, 79: 889-892.
- [39] Henry M.and J. Turner (2007), "The Court of Appeals for the Federal Circuit's Impact on Patent Litigation," *Journal of Legal Studies*, 35: 85–117.
- [40] Noel Michael and Mark Schankerman (2006), "Strategic Patenting and Software Innovation," CEPR Discussion Paper 5701.
- [41] Rivette, Kevin and David Kline (2000), Rembrandts in the Attic: Unlocking the Hidden Value of Patents (Cambridge: Harvard Business School Press)
- [42] Schankerman Mark (1998), "How Valuable is Patent Protection? Estimates by Technology Field," RAND Journal of Economics, 29: 77-107.
- [43] Schankerman Mark and Pakes Ariel (1986), "Estimates of the Value of Patent Rights in European Countries During the Post-1950 Period", *Economic Journal*: 1052-1076
- [44] Schankerman Mark and Suzanne Scotchmer (2001), "Damages and Injunction in Protecting Intellectual Property," Rand Journal of Economics, 32: 199-220.
- [45] Scotchmer Suzanne (1996), "Protecting Early Innovators: Should Second-Generation Products be Patentable?", The Rand Journal of Economics 27, 322-331.
- [46] Serrano Carlos (2008), "The Dynamics of the Transfer and Renewal of Patents," NBER working paper 13938

- [47] Shapiro, Carl (2001), "Navigating the Patent Thicket: Cross Licenses, Patent Pools and Standard Setting," in A. Jaffe, J. Lerner, and S. Stern, eds., Innovation Policy and the Economy, vol. 1 (Cambridge, MA: MIT Press).
- [48] Simcoe Timothy, Stuart Graham and Maryann Feldman (2008), "Competing on Standards? Entrepreneurship, Intellectual Property and the Platform Paradox" NBER working paper 13632.
- [49] Somaya Deepak.(2003), "Strategic Determinants of Decisions not to Settle Patent Litigation," Strategic Management Journal, 24:17-38.
- [50] Songer Donald and Reginald Sheenan (1990), "Supreme Court Impact on Compliance and Outcomes: Miranda and New York Times in the United States Court of Appeal," Western Political Quarterly, 43: 297-319.
- [51] Songer Donald, Jeffrey Segal and Charles Cameron (1994), "The Hierarchy of Justice: Testing a Principal-Agent Model of Supreme Court-Circuit Court Interactions," American Journal of Political Science, 38: 673-696.
- [52] Spier Kathryn (1992), "The Dynamics of Pretrial Negotiation," Review of Economic Studies, 59: 93-108.
- [53] Spier Kathryn (2002), "Settlement with Multiple Plaintiffs, the Role of Insolvency," *Journal of Law, Economics and Oragization*, 18: 295-323.
- [54] Walsh, John, Ashish Arora and Wesley Cohen (2004), "Effects of Research Tool Patents and Licensing on Biomedical Innovation," in W. Cohen and S. Merrill, eds., Patents in the Knowledge-Based Economy (Washington D.C.: National Academies Press), 285-340.
- [55] Walsh, John, Charlene Cho and Wesley Cohen (2005), "View from the Bench: Patents and Material Transfers," *Science*, 23 (309).
- [56] Ziedonis Rosemarie (2004), "Don't Fence Me In: Fragmented Markets for Technology and the Patent Acquisition Strategies of Firms," Management Science, 50: 804-820.

Appendix

5.1 Generalization of the Bargaining Game

In this Appendix we introduce both a longer time horizon to the bargaining game and a richer class of payoff functions. Following Spier (1992) we assume that there are T periods of bargaining prior to the court judgment which takes place in period T+1. In each period t the patentee makes a settlement offer to the infringer which either accepts or rejects it. If the infringer rejects, the bargaining game continues with the patentee making another settlement offer in the following period. The case proceeds to trial if the litigants cannot agree before time T. If the infringer is found liable, the court will award a judgement $z(n, \theta, V)$ to the patentee. We allow now for a general damage function $z(n, \theta, V)$ that satisfies $\partial z/\partial n \leq 0$ and $\partial z/\partial \theta \leq 0$. As in Spier (1992), we assume a discount factor equal to δ and impose the following technical assumption:

Assumption A1: The defendants' strategies are such that if type p' accepts settlement offer S_t with positive probability, then all types p'' > p' accept S_t with probability 1.

Under Assumption A1, the distribution of infringer types that remains in each period is a truncation of the original uniform distribution. Exploiting these truncated distribution, it is straightforward to compute the probability of settlement for each t = 1, ..., T + 1 and the corresponding expected settlement time $E(t^*)$. Proposition A1 shows that the results of Proposition 1 can be generalized to this new setting.

Proposition 3 The expected settlement time $E(t^*)$ is weakly decreasing in n and θ .

P roof. From Spier (1992) and Fenn and Rickman (1999), we know that the distribution of types remaining at the beginning of period t is uniform on $[0, p_t]$ where $p_1 = 1$ in our model. In addition:

$$p_{t} = p_{1} - \delta^{-T} \sum_{i=1}^{t-1} \delta^{i} \frac{L}{z(n, \theta, V)}$$

$$p_{T+1} = p_{T} - \frac{L}{z(n, \theta, V)}.$$

$$t = 2,, T$$

Given these cutoffs, we can express the expected agreement time as:

$$E(t^*) = \sum_{t=1}^{T} t \frac{(p_t - p_{t+1})}{p_1} + (T+1) \frac{p_{T+1}}{p_1}$$
$$= \sum_{t=1}^{T+1} \frac{p_t}{p_1} = (T+1) - \frac{L}{z(n,\theta,V)} \sum_{t=1}^{T} \frac{t}{\delta^{t-1}}.$$

It follows immediately that $\frac{\partial z}{\partial n} \leq 0$ implies $\frac{\partial E(t^*)}{\partial n} \leq 0$, and $\frac{\partial z}{\partial \theta} \leq 0$ implies $\frac{\partial E(t^*)}{\partial \theta} \leq 0$.

Alternative Court Bias

We introduce an alternative specification for district court bias. In contrast to the model in the text, here we assume that the disputants do not know whether the court has a pro-patent bias. We also allow for a more general specification of the probability of getting a biased judgement.

Let $f(\alpha, z) \in [0, 1]$ denote the probability that the court is not biased and correctly assesses the infringer's type p. We assume that this probability is higher when the value at stake, $z(n, \theta, V)$, is larger and when the degree of pro-patent bias in the court system is smaller – i.e., $f_z > 0$ and $f_\alpha < 0$. As in Section 2.4, with probability $1 - f(\alpha, z)$, the court is biased and orders the infringer to pay full damages, $z(n, \theta, V)$, independently of his type.

The following proposition summarizes how settlement delay is affected by court bias under this specification.

Proposition 4 The expected settlement time $E(t^*)$ is decreasing in α . In addition, $\frac{\partial^2 E(t^*)}{\partial n \partial \alpha} > 0$, provided that $f_{\alpha z}$ is 'small enough'.

P roof. The patentee's optimization problem is

$$\max_{p} \int_{p}^{1} [f(\alpha, z)pz + (1 - f(\alpha, z))z] dy + \int_{0}^{p} [f(\alpha, z)yz + (1 - f(\alpha, z))z - L] dy$$

$$= \max [(fpz + (1-f)z)] (1-p) + f\frac{p^2}{2}z + [(1-f)z - L] p$$

The first order condition implies the following expected settlement delay:

$$E(t^*) = p^* = 1 - \frac{L}{zf}$$
.

It immediately follows that $\frac{\partial E(t^*)}{\partial \alpha} < 0$ whenever $f_{\alpha} < 0$.

In addition,

$$sgn\left[\frac{\partial E(t^*)}{\partial n\partial \alpha}\right] = sgn\left[f_{\alpha z}\frac{\partial z}{\partial n}zf^2 - \frac{\partial z}{\partial n}f_{\alpha}f^2 + f_{\alpha}z2ff_z\right]$$

which is positive if

on the level of fragmentation.

$$f_{\alpha z} < \frac{\frac{\partial z}{\partial n} f_{\alpha} f + 2z f_{\alpha} f}{z f \frac{\partial z}{\partial n}}.$$

If we relax the assumption on $f_{\alpha z}$, the sign of $\frac{\partial E(t^*)}{\partial n \partial \alpha}$ may be negative. Even in this case, when α is large enough, the impact of fragmentation is muted. The reason is that with sufficiently large α , $f(\alpha, z)$ becomes very small and the patentee maximization problem may not have an interior solution. In this case there is always immediate agreement independently

Figure 1: Distribution of Dispute Duration (in Months)

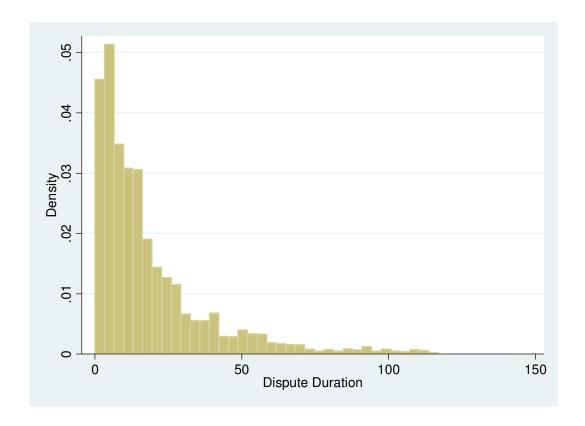
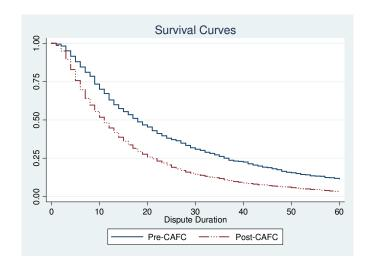
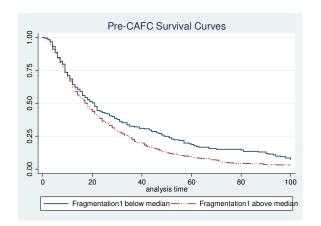
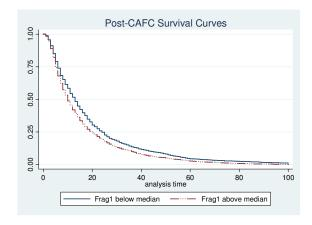
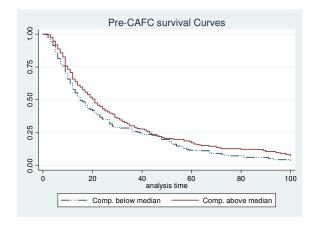


Figure 2: CAFC Fragmentation, Complementarity and Survival Functions









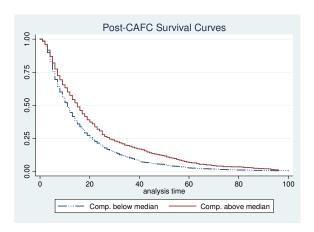


Figure 3: Estimates of Year Effects

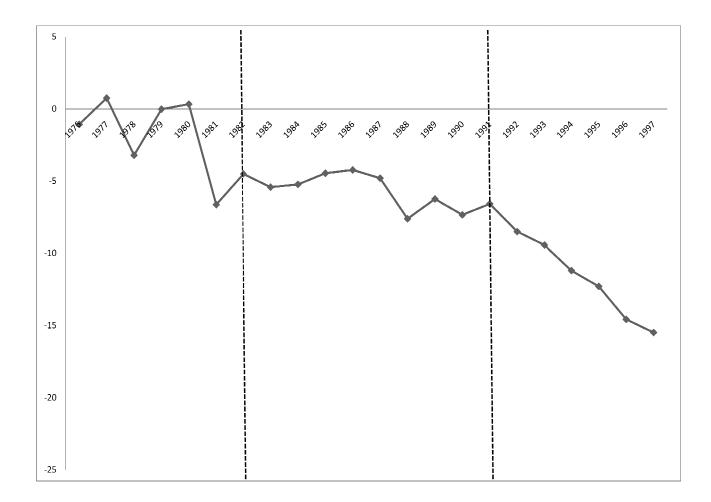


Table 1: Descriptive Statistics

	Mean	Median	Std. Dev.	Min	Max
Dispute Duration (Months)	18.60	12	20.48	0	172
Fragmentation1	0.89	0.91	0.07	0.45	0.99
Fragmentation2	0.95	0.98	0.11	0	1
Complementarity	0.27	0.01	3.52	0	110.32
Value	18.80	11	25.29	0	327
Age of Patent	7.76	6	5.37	0	20

Table 2: Fragmentation, Complementarity and Dispute Duration

Fragmentation and Dispute Duration

	Fragmentation1 < 50th Percentile	Fragmentation1 > 50th Percentile		
Dispute Duration	Mean	Mean		
Entire Period (1975-2000)	19.6	17.64		
Before CAFC (1975-81)	33.0	27.69		
After CAFC (1982-2000)	18.3	16.44		

Complementarity and Dispute Duration

	Complementarity < 50th Percentile	Complementarity > 50th Percentile			
Dispute Duration	Mean	Mean			
Entire Period (1975-2000)	15.9	23.1			
Before CAFC (1975-81)	26.0	32.2			
After CAFC (1982-2000)	15.2	21.2			

Table 3 Proportional Hazard Regression- Dep. Variable: Dispute Duration

	(1)			(2)	(3)		(4)		(5)	
	Coefficient	Marg. Effect								
Fragmentation1	0.556*** (0.179)	-10.336	0.719*** (0.181)	-13.366	0.567*** (0.192)	-10.60	1.845*** (0.628)	-55.368		
Fragmentation2									0.539** (0.251)	-16.715
Complementarity x 10 ²	-1.161*** (0.102)	21.582	-1.050*** (0.127)	19.519	-0.922*** (0.114)	17.140	-0.887*** (0.108)	16.489	-0.917*** (0.109)	17.047
CAFC	0.293*** (0.051)	-6.008	0.297*** (0.049)	-6.001	0.268*** (0.049)	-5.293	1.563*** (0.588)	-50.714	0.882*** (0.263)	-25.501
CAFC x Fragmentation1							-1.432** (0.647)	48.207		
CAFC x Fragmentation2									-0.649** (0.275)	18.622
Value x 10 ²					-0.165*** (0.047)	3.067	-0.174*** (0.047)	3.235	-0.169*** (0.047)	3.141
Duplicates					-0.556*** (0.078)	12.910	-0.557*** (0.078)	12.933	-0.562*** (0.078)	12.981
Missing					0.062** (0.028)	-1.093	0.064** (0.028)	-1.125	0.108*** (0.028)	-1.874
Tech Field Dummies			YES***		YES*		YES*		YES*	
Court Dummies			YES***		YES***		YES***		YES***	
Year Dummies (1992-2000)	YES***									
Observations	4489		4489		4489		4489		4489	

NOTES: Robust standard errors reported in parenthesis. Statistical significance: *10%, **5%, ***1%. Coefficients, standard errors and marginal effects for complementarity and value are multiplied by 100.

Table 4 Proportional Hazard Regression- Dep. Variable: Dispute Duration

	(1)			(2)		(3)		(4)		(5)	
	Coefficient	Marg. Effect									
Fragmentation1	1.814*** (0.630)	-54.438	1.831*** (0.623)	-54.948	1.805*** (0.625)	-54.168	1.900*** (0.628)	-57.019	1.791*** (0.625)	-53.748	
Complementarity x 10 ²	-0.885*** (0.109)	16.452	-0.808*** (0.119)	15.021	-0.812*** (0.110)	15.095	-1.181*** (0.199)	21.955	-1.136*** (0.157)	21.119	
CAFC	1.544*** (0.590)	-50.021	1.516** (0.594)	-55.941	1.544*** (0.585)	-50.004	1.603*** (0.587)	-52.159	1.530*** (0.585)	49.656	
CAFC x Fragmentation1	-1.411** (0.649)	47.450	-1.375** (0.654)	47.041	-1.406** (0.644)	47.319	-1.491** (0.647)	49.927	-1.399** (0.644)	46.951	
Value x 10 ²	-0.175*** (0.049)	3.253	-0.220*** (0.053)	4.090			-0.294*** (0.084)	5.645	-0.168*** (0.047)	3.123	
Value*Age x 10 ²							0.015** (0.009)	-0.309			
Serial Patentees	-0.200* (0.119)	3.856									
Serial Infringers	0.214 (0.122)	-3.459									
Nonselfcites					-0.219*** (0.066)	4.071					
Missing Nonselfcites					0.029 (0.031)	-0.503					
Large Portfolios									0.289** (0.139)	-4.451	
Small Portfolios									0.076** (0.033)	-1.329	
Observations	4489		3402		4489		4489		4489		

NOTES: Robust standard errors reported in parenthesis. Additional controls (not reported) are: missing, duplicates, tech field dummies and year dummies for the period 92-00. Statistical significance: *10%, **5%, * ** 1%. Cases litigated after 1993 dropped in column (2). Coefficients, standard errors and marginal effects for complementarity and value are multiplied by 100.

Table 5: Impact of Fragmentation on Total Settlement Duration

	e _{nN}	e _{kN}	C4	e _t	n
				Without CAFC	With CAFC
DRUGS	0.29	0.3	0.1	-0.46	-0.11
OTHER HEALTH	0.05	0.45	0.07	-1.41	-0.33
CHEMICALS	0.05	0.15	0.06	-1.84	-0.43
ВІОТЕСН	0.13	0.28	0.08	-0.82	-0.19
ELECTRONICS	0.26	0.14	0.1	-0.53	-0.14

 e_{nN} : elasticity of negotiations respect to patents granted; e_{kN} : elasticity of the size of four largest portfolios respect to patents granted; C4: average share of top patentees in the period; e_{tn} elasticity of negotiation time respect to number of negotiations